Report to the Emergency Involuntary Procedures Review Committee June 10, 2022

Data Review and Analysis January - March 2022



Department of Mental Health AGENCY OF HUMAN SERVICES 280 State Drive – NOB 2 North Waterbury, VT 05671-2010 www.mentalhealth.vermont.gov

Prepared by

DMH Research & Statistics and Quality Management Units

Contents

Definitions	2
Data Reports	3
Aggregate Procedures: All Units by Type of Procedure	
Aggregate Procedures: Type of Procedure by Unit	4
Emergency Involuntary Procedure Rates	5

Additional data are available at

http://app.resultsscorecard.com/Scorecard/Embed/10396

Definitions

Vermont Designated Hospitals agree to follow Centers for Medicare and Medicaid Services (CMS) definitions for seclusion, restraint and emergency involuntary medication. For reporting purposes to DMH, the following definitions are utilized.

Emergency Involuntary Procedures (EIPs)	Include instances of restraint, seclusion or
	emergency involuntary medication.
Restraint	A restraint includes any manual method, physical
	or mechanical device, material or equipment that
	immobilizes or reduces the ability of a patient to
	move his or her arms, legs, body, or head freely
	(CMS 482.13(e)(1)(i)(A)).
Seclusion	Seclusion means the involuntary confinement of a
	patient alone in a room or an area from which the
	patient is physically or otherwise prevented from
	leaving. Seclusion shall be used only for the
	management of violent or self-destructive
	behavior that poses an imminent risk of serious
	bodily harm to the patient, staff member, or
	others. (CMS 482.13(e)(1)(ii).
Emergency Involuntary Medication	A restraint is also defined as a drug or medicine
	used as a restriction to manage the patient's
	behavior or restrict the patient's freedom of
	movement, and is not standard treatment or
	dosage for the patient's condition (CMS
	482.13(e)(1)(i)(B)).
Episodes of Emergency Involuntary Procedures	When clinically indicated, emergency involuntary
	procedures may be used in combination when a
	single procedure has not been effective in
	protecting the safety of the patient, staff, or
	others. When the simultaneous use of emergency
	involuntary procedures is used, there must be
	adequate documentation that justifies the decision
	for combined use. (CMS 482.13(e)(15)). In the
	following report, the use of emergency involuntary
	procedures in combination is referred to as an
	episode. Episodes can include any combination of
	seclusion, restraint, or emergency involuntary
	medication.

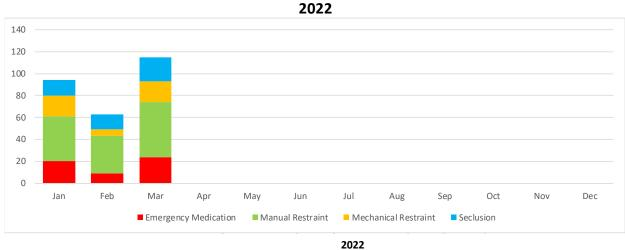
Data Reports

Aggregate Procedures: All Units by Type of Procedure

Aggregate Emergency Involuntary Procedures

for Involuntary Patients

Psychiatric Units by Type of Procedure

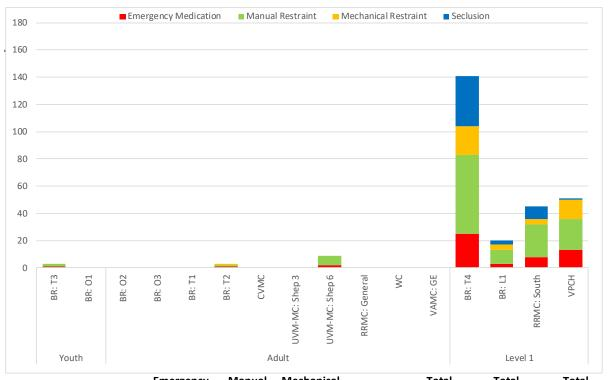


						20	22						
Type of Procedure	<u>Jan</u>	<u>Feb</u>	<u>Mar</u>	<u>Apr</u>	May	<u>Jun</u>	<u>Jul</u>	Aug	<u>Sep</u>	<u>Oct</u>	Nov	Dec	<u>Trend</u>
Emergency Medication	20	9	24										u
Manual Restraint	41	34	50										al l
Mechanical Restraint	19	6	19										Ш
Seclusion	14	14	22										
Total	94	63	115			<u> </u>			·	·			

Analysis conducted by the Vermont Department of Mental Health Research and Statistics Unit from data maintained by DMH Quality Management. Data are submitted by Designated Hospitals to DMH in compliance with department requests for submittal of Certificates of Need (CON) following emergency involuntary procedures. Procedures for seclusion, restraint, and emergency medication meet criteria defined by the Centers for Medicare and Medicaid Services for clients involuntarily admitted to Vermont Designated Hospitals.

Aggregate Procedures: Type of Procedure by Unit

Aggregate Emergency Involuntary Procedures for Involuntary Patients Adult and Youth Psychiatric Units by Type of Procedure January - March 2022



		Emergency	Manual	Mechanical		Total	Total	Total
		Medication	Restraint	Restraint	Seclusion	Procedures	Episodes	Time
Youth	BR: Tyler 3	1	2	0	0	3	2	0:04
Toutii	BR: Osgood 1	0	0	0	0	0	0	0:00
	BR: Osgood 2	0	0	0	0	0	0	0:00
	BR: Osgood 3	0	0	0	0	0	0	0:00
	BR: Tyler 1	0	0	0	0	0	0	0:00
	BR: Tyler 2	1	1	1	0	3	2	1:04
Adult	CVMC	0	0	0	0	0	0	0:00
Addit	UVM-MC: Shep 3	0	0	0	0	0	0	0:00
	UVM-MC: Shep 6	2	7	0	0	9	6	6:10
	RRMC: General	0	0	0	0	0	0	0:00
	WC	0	0	0	0	0	0	0:00
	VAMC: GE	0	0	0	0	0	0	0:00
	BR: Tyler 4	25	58	21	37	141	58	67:54
Level 1	BR: Linden Lodge 1	3	10	4	3	20	10	9:41
revel 1	RRMC: South	8	24	4	9	45	24	10:41
	VPCH	13	23	14	1	51	22	25:27
Total		53	125	44	50	272	124	121:01

Analysis conducted by the Vermont Department of Mental Health from data maintained by DMH Quality Management. Data are submitted by Designated Hospitals to DMH in compliance with department requirements for submission of Certificates of Need following Emergency Involuntary Procedures. Procedures of seclusion, restraint and emergency medication meet criteria defined by Centers for Medicare and Medicaid Services for clients involuntarily admitted to Vermont Designated Hospitals.

Emergency Involuntary Procedures Rates

Analysis:

Each of the seven designated hospitals sends raw data to DMH in the form of a Certificates of Need (CON) for every EIP conducted on involuntarily admitted patients. Data is abstracted from the CONs and used to calculate the number of hours that involuntary patients were in seclusion or restraint for every 1,000 patient hours on each hospital unit where EIPs could potentially have been administered. (See the data visualization on pg. 6.)

However, because Certificates of Need are only sent to DMH for involuntarily admitted patients (i.e. patients in the care and custody of the DMH Commissioner), this report also includes aggregate data sent to DMH directly from each hospital that includes the number of hours that voluntary <u>and</u> involuntary patients spent in seclusion and restraint. Hospitals have conducted preliminary analyses on this data before sending it to DMH. This data cannot be broken out by hospital unit, but is used to provide the overall seclusion and restraint rate for each hospital. (See the data visualization on pg. 7.)

Methodological Note: Rate calculation defined

Numerator: Total number of hours that psychiatric patients were in seclusion or restraint

(restraint includes all manual and mechanical EIPs)

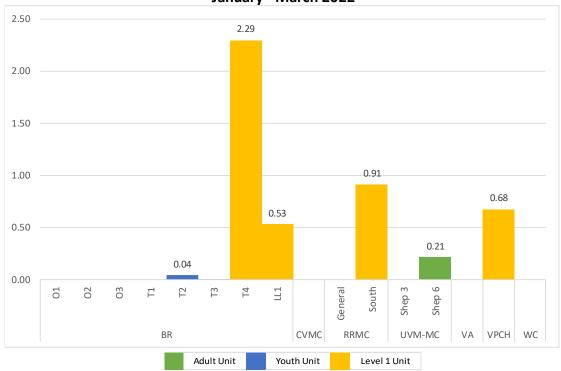
Denominator: Total patient hours on Level 1 units divided by 1,000 patient hours

$$Rate = \frac{(total\ hours\ of\ seclusion\ and\ restraint)}{\frac{(total\ patient\ hours)}{1,000}} \quad \text{-or-} \quad = \frac{(total\ hours\ of\ seclusion\ and\ restraint)}{(total\ patient\ hours)}$$

Combined Rate of Seclusion and Restraint per 1,000 Patient Hours by Hospital Unit

Involuntary Patients Only

January - March 2022



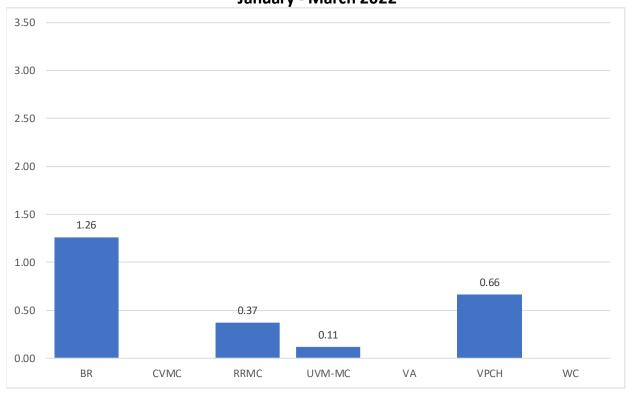
Rate of Seclusion & Restraint per 1,000 Patient Hours

Facility	Unit	Total Patient Hours	Total Time Restraint & Seclusion CY2022 Q1	Unit	Facility	
	BR O1	10,008	0:00	0.00		
	BR O2	12,456	0:00	0.00		
	BR O3	0	0:00	0.00		
BR	BR T1	3,528	0:00	0.00	0.67	
ы	BR T2	25,032	1:04	0.04	0.07	
	BR T3	19,224	0:04	0.00		
	BR T4	29,592	67:54	2.29		
	BR LL1	18,264	9:41	0.53		
CVMC	CVMC	25,056	0:00	0.00	0.00	
RRMC	General	30,840	0:00	0.00	0.25	
KKIVIC	South	11,712	10:41	0.91	0.23	
111/04	Shep 3	25,320	0:00	0.00	0.11	
OVIVI	Shep 6		6:10		0.11	
VAWRJ	VAWRJ	9,600	0:00	0.00	0.00	
VPCH	VPCH	37,680	25:27	0.68	0.68	
WC	WC	15,456	0:00	0.00	0.00	

Analysis conducted by the Vermont Department of Mental Health from data maintained by DMH Quality Management. Data are submitted by Designated Hospitals to DMH in compliance with department requirements for submission of Certificates of Need following Emergency Involuntary Procedures. Procedures of seclusion, restraint and emergency medication meet criteria defined by Centers for Medicare and Medicaid Services for clients involuntarily admitted to Vermont Designated Hospitals.

Combined Rate of Seclusion and Restraint per 1,000 Patient Hours by Hospital

Involuntary and Voluntary Patients Combined January - March 2022



	Total Patient	Total Time: Restraint &	Rate of Seclusion & Restraint
Facility	Hours	Seclusion CY2022 Q1	per 1,000 Patient Hours
BR	118,104	148.69	1.26
CVMC	25,056	0.00	0.00
RRMC	42,552	15.62	0.37
UVM	54,624	20.06	0.11
VAWRJ	9,600	0.00	0.00
VPCH	37,680	24.70	0.66
WC	15,456	0.00	0.00

 $Analysis\ conducted\ by\ the\ Vermont\ Department\ of\ Mental\ Health\ from\ data\ maintained\ by\ Designated\ Hospitals.$