

VERMONT AGENCY OF HUMAN SERVICES

DEPARTMENT OF MENTAL HEALTH

280 State Drive, NOB 2 North Waterbury, Vermont 05671-2010

Sarah Squirrell Commissioner

FISCAL YEAR 2020 STATISTICAL REPORT JUNE 2020

Prepared by:

Sheila Leno, MS Research and Statistic Chief

Cindy Chornyak, MS Christopher Donnelly, PhD David Horton, MS Research and Statistics Analysts

INTRODUCTION

The Vermont Department of Mental Health (DMH) Statistical Report presents a systematic, quantitative overview of the clients and services of the Department's service delivery system for FY2020. This report is intended to function as a reference document for administrators, policymakers, and other interested parties. Annual statistical reports have been published since 1985. Together, these reports provide a detailed history of the development of systems of community care for people in need of mental health services and the decline in the amount of publicly funded institutional care.

The report consists of four major statistical sections followed by detailed notes that provide the definitions, methodological specifications, and caveats that are necessary to interpret the statistical results. The first section provides a comparative overview of the major programs. The next two sections provide more detailed descriptions of community service programs and a historical overview of the Vermont State Hospital. The fourth section provides a historical overview of the major community service programs.

The community service data presented in this report were provided by the state's Designated Agencies, and the Vermont Psychiatric Care Hospital (VPCH) inpatient data came directly from the VPCH Electronic Health Record.

All the data in this report should be considered in light of the detailed notes presented in Part 5. Part 5 provides definitions of terms used in this report as well as cautions that should be observed when interpreting the data. When the data are considered in light of the accompanying notes, they should provide a complete and accurate overview of the clients and activities of designated provider agencies.

Part 1 presents an overview of Vermont's service delivery system. The tables provide data on the number and characteristics (both demographic and clinical) of clients served and a summary of services provided. The major community programs include Children's Services, Adult Mental Health Outpatient, Community Rehabilitation and Treatment, and Emergency Services. This report also includes inpatient services provided by the Vermont Psychiatric Care Hospital (VPCH).

On intake at a designated agency, a client is usually assigned to one program (primary program assignment) although individual clients may receive services from more than one program (program of service). Client demographic and clinical characteristics are presented by last reported primary program assignment. Service data are presented by program of service and record the number of service events.

Part 2 presents a more detailed description of community clients and services in four subsections, one for each community program of service. For each of these programs of service, comparative client data are presented, and patterns of service delivery are detailed at the provider level.

Part 3 contains tables regarding individuals who were in the Vermont Psychiatric Care Hospital (VPCH) at any time during FY2020. With the opening of the newly constructed state hospital in FY2015, this section complemented the overall description of state hospital clients and services presented in Part 1 by focusing on patients' legal status, the discharge rates of recently admitted patients, and the length of stay for continuing patients. Information on each of these characteristics is presented by clients' catchment area, age, gender, diagnosis, and

type of admission. VPCH opened in July 2014 with a limited number of beds for part of July 2014. The hospital was fully open by August 2015.

Part 4 presents a historical overview of caseloads of the major programs from FY1991 through FY2020, including Children's Services, Adult Mental Health Outpatient, and Community Rehabilitation and Treatment.

Copies of this report and the reports for FY1999 forward are available online at:

https://mentalhealth.vermont.gov/reports-forms-and-manuals/reports/statistical-reports-and-data

Requests for additional information or analyses may be directed to:

ahs.dmhpip@vermont.gov

ACKNOWLEDGEMENTS

This report is the result of the cooperative efforts of individuals in every part of Vermont's mental health service delivery systems. The Department of Mental Health is indebted to all who contributed to the development and maintenance of the data systems that made this report possible.

The Directors of Vermont's designated agencies and institutions have been responsible for the development and maintenance of their respective Management Information Systems. Their support for the accurate accrual of comparable data has been and continues to be essential.

The Management Information System Database Managers at community service provider agencies and institutions worked closely with Department of Mental Health staff throughout the year to ensure the accuracy of and to identify the shortcomings of the data. Even more important, their continuing efforts to ensure accurate and uniform coding of service and client data, to streamline paper flow, and to make their Management Information Systems a useful management tool were essential to the completeness and accuracy of this report.

The Department of Mental Health thanks the administrators and MIS Database Managers for their cooperation and support.

LIST OF TABLES

Table	Title	_
PART 1:	OVERVIEW	Page
		1
1-1	Number of Clients Served	3
1-2	Clients Served per 1,000 Age-Specific Population	4
1-3	Age of Clients Served	5
1-4	Gender of Clients Served	6
1-5	Annual Family Income of Clients Served	7
1-6	Responsibility for Fee of Clients Served	8
1-7	ICD-10 Diagnosis of Clients Served	9
1-8	Problems of Clients Served	10
1-9	Length of Stay of Clients Served	11
1-10	Clinical Interventions	12
1-10a	Individual, Family, and Group Therapy	13
1-10b	Medication and Medical Support and Consultation Services	14
1-10c	Clinical Assessment Services	15
1-11	Day Services	16
1-12	Service Planning and Coordination	17
1-13	Community Supports	18
1-14	Employment Services	19
1-15a	Emergency/Crisis Assessment, Support, and Referral	20
1-15b	Emergency/Crisis Beds	21
1-16	Housing and Home Supports Condition of Clients on Termination of Services	22 23
1-17	Condition of Clients on Termination of Services	23
PART 2:	COMMUNITY PROGRAMS	25
2-1	Program of Service of Clients Served Each Month	27
2-2	Primary Program Assignment of Clients Served Each Month	28
2-3	Age and Gender of Clients Served	29
2-4	Responsibility for Fee of Clients Served	30
2-5	ICD-10 Diagnosis of Clients Served	31
2-6	Length of Stay of Clients Served	32
2A:	Children's Services Programs	33
24.1	Age and Conder of Clients Served	35
2A-1	Age and Gender of Clients Served	
2A-2 2A-3	Responsibility for Fee of Clients Served ICD-10 Diagnosis of Clients Served	36 37
2A-3 2A-4	Length of Stay of Clients Served	38
2A-4 2A-5	Clinical Interventions	39
2A-5 2A-5a	Individual, Family, and Group Therapy	40
2A-5b	Medication and Medical Support and Consultation Services	40
2A-5c	Clinical Assessment Services	42
2A-6	Service Planning and Coordination	43
2A-7	Community Supports	44
2A-8a	Emergency/Crisis Assessment, Support, and Referral	45
2A-8b	Emergency/Crisis Beds	46
2A-9	Housing and Home Supports	47
2A-10	Respite Services	48
	•	

2B:	Adult Mental Health Outpatient Programs	49
2B-1	Age and Gender of Clients Served	51
2B-1 2B-2	Responsibility for Fee of Clients Served	52
2B-3	ICD-10 Diagnosis of Clients Served	53
2B-4	Length of Stay of Clients Served	54
2B-4 2B-5	Clinical Interventions	55
2B-5 2B-5a	Individual, Family, and Group Therapy	56
2B-5a 2B-5b	Medication and Medical Support and Consultation Services	50 57
2B-50 2B-5c	Clinical Assessment Services	58
2B-50 2B-6		58 59
	Service Planning and Coordination	
2B-7 2B-8	Community Supports	60 61
2 D- 0	Emergency/Crisis Assessment, Support, and Referral	01
2C:	Community Rehabilitation and Treatment Programs	63
2C-1	Age and Gender of Clients Served	65
2C-2	Responsibility for Fee of Clients Served	66
2C-3	ICD-10 Diagnosis of Clients Served	67
2C-4	Length of Stay of Clients Served	68
2C-5	Clinical Interventions	69
2C-5a	Individual, Family, and Group Therapy	70
2C-5b	Medication and Medical Support and Consultation Services	71
2C-5c	Clinical Assessment Services	72
2C-6	Day Services	73
2C-7	Service Planning and Coordination	74
2C-8	Community Supports	75
2C-9	Employment Services	76
2C-10a	Emergency/Crisis Assessment, Support, and Referral	77
2C-10b	Emergency/Crisis Beds	78
2C-11	Housing and Home Supports	79
2E:	Emergency Service Programs	81
2E-1	Clinical Interventions	83
2E-1 2E-2	Service Planning and Coordination	84
2E-2 2E-3	Community Supports	85
2E-3 2E-4a		86
2E-4a 2E-4b	Emergency/Crisis Assessment, Support, and Referral Emergency/Crisis Beds	87
20-40	Emergency/Chais Deus	07
PART 3:	VERMONT PSYCHIATRIC CARE HOSPITAL	89
3-1	Average Daily Census: July 2015 through June 2018	91
3-1	Monthly Utilization	91 92
3-3	Catchment Area and Utilization	92
		93
3-4	Age and Utilization	
3-5 3-6	Gender and Utilization	95
3-6	ICD-10 Diagnosis and Utilization	96 07
3-7	Legal Status on Admission and Utilization	97
3-8	Type of Admission and Utilization	98
3-9	Catchment Area and Legal Status of Patients Admitted	99
3-10	Age and Legal Status of Patients Admitted	100
3-11	Gender and Legal Status of Patients Admitted	101
3-12	ICD-10 Diagnosis and Legal Status of Patients Admitted	102
3-13	Type of Admission and Legal Status of Patients Admitted	103

3-14 3-15 3-16 3-17 3-18 3-19 3-20 3-21 3-22 3-23 3-24 3-25	Catchment Area and Discharge Rate of Patients Admitted Age and Discharge Rate of Patients Admitted Gender and Discharge Rate of Patients Admitted ICD-10 Diagnosis and Discharge Rate of Patients Admitted Legal Status and Discharge Rate of Patients Admitted Type of Admission and Discharge Rate of Patients Admitted Catchment Area and Length of Stay of Patients in Residence at End of Year Age and Length of Stay of Patients in Residence at End of Year Gender and Length of Stay of Patients in Residence at End of Year ICD-10 Diagnosis & Length of Stay of Patients in Residence at End of Year Legal Status and Length of Stay of Patients in Residence at End of Year Type of Admission and Length of Stay of Patients in Residence at End of Year	104 105 106 107 108 109 110 111 112 113 114 115
PART 4:	HISTORICAL OVERVIEW	117
4-1 4-2 4-3 4-4	Primary Program Assignments Children's Services Programs by Designated Agency Adult Mental Health Outpatient Programs by Designated Agency Community Rehabilitation & Treatment Programs by Designated Agency	119 120 121 122
PART 5:	NOTES	123
	Overview	
1. 2. 3. 4. 5. 6. 7. 8. 9.	The Scope of This Report Community Provider Agencies Clients Served Age Income Responsibility for Fee Diagnosis Problems Length of Stay	125 126 126 128 128 128 129 129
10. 11. 12. 13. 14. 15. 16. 17. 18.	Types of Service Clinical Interventions Day Services Service Planning and Coordination Community Supports Employment Services Crisis Services Housing and Home Supports Respite Services Condition on Termination	130 130 131 131 131 131 132 132
	Vermont Psychiatric Care Hospital	
19. 20. 21. 22. 23.	Admissions and Discharges Legal Status Type of Admission Discharge Rate Length of Stay	132 133 134 134 134

Part 1: Overview

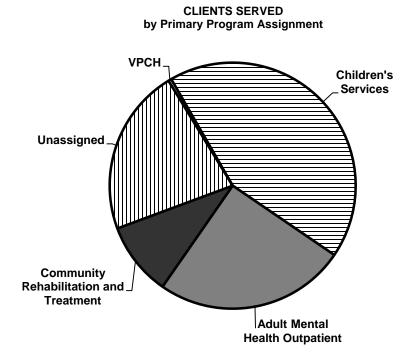


TABLE 1-1 Vermont Agency of Human Services Department of Mental Health

NUMBER OF CLIENTS SERVED

by Clients' Primary Program Assignment and Designated Agency Fiscal Year 2020

Designated Agency	Children's <u>Services</u>	Adult MH Outpatient	Community <u>Rehabilitation</u>	<u>Unassigned</u>	<u>VPCH</u>
CSAC (Addison)	940	570	151	141	3
NCSS (Northwest)	1,891	769	221	643	9
HC (Chittenden)	2,487	311	571	2,164	36
LCMH (Lamoille)	380	156	122	303	1
HCRS (Southeast)	1,221	824	338	745	14
NKHS (Northeast)	486	870	208	382	8
CMC (Orange)	578	563	81	195	3
RMHS (Rutland)	970	313	219	309	5
UCS (Bennington)	508	717	138	268	3
WCMH (Washington)	981	1,138	350	409	20
Northeastern Family Institute	428	-	-	-	-
Pathways	-	145	57	-	-
<u>Total</u>	10,870	6,376	2,456	5,559	102

See notes 1, 2 and 3.

TABLE 1-2 Vermont Agency of Human Services Department of Mental Health

CLIENTS SERVED PER 1,000 AGE-SPECIFIC POPULATION

by Clients' Primary Program Assignment and Designated Agency Fiscal Year 2020

Designated Agency	Children's <u>Services</u> ª	Adult MH <u>Outpatient</u> ^b	Community <u>Rehabilitation^b</u>	<u>Unassigned</u> ^c	<u>VPCH^b</u>
CSAC (Addison)	157.8	18.9	5.0	3.9	0.1
NCSS (Northwest)	155.8	17.3	5.0	11.4	0.2
HC (Chittenden)	87.1	2.3	4.2	13.2	0.3
LCMH (Lamoille)	60.9	7.7	6.0	11.4	0.0
HCRS (Southeast)	77.0	11.2	4.6	8.4	0.2
NKHS (Northeast)	44.0	17.0	4.1	6.1	0.2
CMC (Orange)	101.0	21.4	3.1	6.1	0.1
RMHS (Rutland)	94.9	6.5	4.6	5.3	0.1
UCS (Bennington)	76.9	24.8	4.8	7.6	0.1
WCMH (Washington)	84.0	21.8	6.7	6.4	0.4
Total	95.3	12.5	4.8	8.9	0.2

^a Rate based on child population (age 0-17)

^b Rate based on adult population (age 18+)

^c Rate based on total population

See note 1, and particularly notes 2 and 3.

TABLE 1-3 Vermont Agency of Human Services Department of Mental Health

AGE OF CLIENTS SERVED

by Clients' Primary Program Assignment Fiscal Year 2020

	Children's <u>Services</u>	Adult MH <u>Outpatient</u>	Community <u>Rehabilitation</u>	<u>Unassigned</u>	VPCH
Age					
0-12	56%	1%	-	5%	-
13-19	39%	3%	1%	17%	-
20-34	4%	32%	17%	33%	40%
35-49	1%	27%	26%	22%	40%
50-64	1%	25%	39%	16%	18%
65+	0%	13%	17%	7%	2%
Total	100%	100%	100%	100%	100%
Age Data Reported					
Clients	10,867	6,373	2,455	5,428	102
Percent within Program	100%	100%	100%	98%	100%
No Age Data					
Clients	3	3	1	131	-
Percent within Program	0%	0%	0%	2%	-
Grand Total	10,870	6,376	2,456	5,559	102

TABLE 1-4 Vermont Agency of Human Services Department of Mental Health

GENDER OF CLIENTS SERVED

by Clients' Primary Program Assignment Fiscal Year 2020

	Children's <u>Services</u>	Adult MH Outpatient	Community <u>Rehabilitation</u>	<u>Unassigned</u>	VPCH
Gender					
Male	55%	41%	52%	50%	67%
Female	45%	59%	48%	50%	33%
Total	100%	100%	100%	100%	100%
Gender Data Reported					
Clients	10,863	6,371	2,455	5,262	102
Percent within Program	100%	100%	100%	95%	100%
No Gender Data					
Clients	7	5	1	297	-
Percent within Program	0%	0%	0%	5%	-
Grand Total	10,870	6,376	2,456	5,559	102

See notes 1 and 3.

TABLE 1-5 Vermont Agency of Human Services Department of Mental Health

ANNUAL FAMILY INCOME OF CLIENTS SERVED

by Clients' Primary Program Assignment Fiscal Year 2020

	Children's <u>Services</u>	Adult <u>Outpatient</u>	Community <u>Rehabilitation</u>	<u>Unassigned</u>	<u>VPCH</u>
Income					
\$ 1 - 9,999	16%	40%	58%	36%	-
\$10,000 - 19,999	18%	26%	28%	26%	-
\$20,000 - 29,999	17%	11%	6%	13%	-
\$30,000 +	49%	22%	8%	25%	-
Total	100%	100%	100%	100%	-
Income Data Reported					
Clients	2,517	2,289	884	535	-
Percent within Program	23%	36%	36%	10%	-
No Income Data					
Clients	8,353	4,087	1,572	5,024	102
Percent within Program	77%	64%	64%	90%	100%
Grand Total	10,870	6,376	2,456	5,559	102

TABLE 1-6 Vermont Agency of Human Services Department of Mental Health

RESPONSIBILITY FOR FEE OF CLIENTS SERVED

by Clients' Primary Program Assignment Fiscal Year 2020

	Children's <u>Services</u>	Adult MH Outpatient	Community <u>Rehabilitation</u>	<u>Unassigned</u>	<u>VPCH</u>
Responsibility For Fee					
Medicaid	79%	58%	84%	37%	20%
Medicare	1%	22%	55%	10%	39%
Other Insurance	17%	27%	9%	19%	6%
State Agency	3%	4%	9%	2%	-
Non-Insured/Unknown	7%	9%	1%	40%	39%
Total	10,870	6,376	2,456	5,559	102

See notes 1, 3 and especially 6.

TABLE 1-7 Vermont Agency of Human Services Department of Mental Health

DIAGNOSIS OF CLIENTS SERVED

by Clients' Primary Program Assignment Fiscal Year 2020

	Children's <u>Services</u>	Adult MH <u>Outpatient</u>	Community <u>Rehabilitation</u>	<u>Unassigned</u>	VPCH
Diagnosis - ICD 10					
Physiological Conditions	0%	1%	1%	1%	-
Psychoactive Substance Use	2%	21%	33%	24%	49%
Schizophrenia Other Non-Mood Psychotic Disorders	0%	5%	51%	8%	70%
Mood [Affective] Disorders	19%	51%	43%	38%	31%
Anxiety and Other Nonpsychotic Mental Disorders	72%	66%	34%	53%	26%
Behavioral Syndromes	1%	1%	1%	0%	2%
Disorders of Adult Personality and Behavior	2%	6%	17%	3%	3%
Intellectual Disabilities	3%	1%	1%	1%	3%
Pervasive and Specific Developmental Disorders	10%	1%	1%	1%	-
Behavioral Emotional Disorders/Childhood Adolescence	29%	7%	4%	4%	-
Unspecified Mental Disorder	0%	0%	0%	1%	-
Diagnostic Data Reported					
Clients	9,750	6,048	2,450	4,449	102
Percent within Program	90%	95%	100%	80%	100%
No Diagnostic Data					
Clients	1,120	328	6	1,110	-
Percent within Program	10%	5%	0%	20%	-
Grand Total	10,870	6,376	2,456	5,559	102

See notes 1, 3 and 7. Includes all primary and secondary DSM V diagnoses.

TABLE 1-8 Vermont Agency of Human Services Department of Mental Health

PROBLEMS OF CLIENTS SERVED

by Clients' Primary Program Assignment Fiscal Year 2020

	Children's <u>Services</u>	Adult MH <u>Outpatient</u>	Community <u>Rehabilitation</u>	<u>Unassigned</u>	VPCH
Problem Area					
Mood Disorders	32%	65%	49%	23%	-
Thought Disorders	4%	12%	32%	6%	-
Eating Disorders	3%	7%	7%	2%	-
Medical Somatic	9%	27%	21%	7%	-
Alcohol Abuse	2%	12%	15%	7%	-
Drug Abuse	3%	13%	13%	6%	-
Suicidal Tendencies	10%	13%	19%	13%	-
Problems in Daily Living	50%	57%	45%	21%	-
Social/Interpersonal	44%	40%	41%	15%	-
Marital/Family	34%	39%	28%	12%	-
Runaway	5%	2%	3%	1%	-
Criminal	2%	12%	9%	4%	-
Victim	12%	22%	16%	4%	-
Problem Data Reported					
Clients	7,096	5,149	1,639	1,760	-
Percent within Program	65%	81%	67%	32%	-
No Problem Data					
Clients	3,774	1,227	817	3,799	102
Percent within Program	35%	19%	33%	68%	100%
Grand Total	10,870	6,376	2,456	5,559	102

TABLE 1-9 Vermont Agency of Human Services Department of Mental Health

LENGTH OF STAY OF CLIENTS SERVED

by Clients' Primary Program Assignment Fiscal Year 2020

	Children's <u>Services</u>	Adult MH Outpatient	Community <u>Rehabilitation</u>	<u>Unassigned</u>	VPCH
Year of Admission					
Current Fiscal	35%	40%	4%	65%	79%
Previous Fiscal	23%	22%	6%	13%	18%
3 - 5 Years Earlier	25%	17%	15%	9%	3%
6 - 10 Years Earlier	12%	12%	21%	6%	-
11+ Years Earlier	4%	10%	53%	7%	-
Length of Stay Data Reported	ed				
Clients	10,831	6,358	2,434	4,381	102
Percent within Program	100%	100%	99%	79%	100%
No Length of Stay Data					
Clients	39	18	22	1,178	-
Percent within Program	0%	0%	1%	21%	-
Grand Total	10,870	6,376	2,456	5,559	102

TABLE 1-10 Vermont Agency of Human Services Department of Mental Health

CLINICAL INTERVENTIONS

by Program of Service Fiscal Year 2020

	Children's <u>Services</u>	Adult MH Outpatient	Community <u>Rehabilitation</u>	Emergency	<u>VPCH</u>			
Total								
Clients Served	11,356	7,598	2,843	8,368	102			
Number of Nonresidential Services	508,443	105,271	289,023	38,234	-			
Clients Receiving Clinical Interventions								
Clients	7,557	6,712	2,399	319	-			
Percent within Program	67%	88%	84%	4%	-			
Number of Clinical Interventions								
Services	72,600	65,546	34,608	853	-			
Percent within Program	14%	62%	12%	2%	-			
<u>Clinical Interventions per Client</u> Average	10	10	14	3	-			
5								

TABLE 1-10a Vermont Agency of Human Services Department of Mental Health

INDIVIDUAL, FAMILY, AND GROUP THERAPY

by Program of Service Fiscal Year 2020

	Children's <u>Services</u>	Adult MH Outpatient	Community <u>Rehabilitation</u>	Emergency	<u>VPCH</u>
<u>Total</u>					
Clients Served	11,356	7,598	2,843	8,368	102
Number of Nonresidential Services	508,443	105,271	289,023	38,234	-
Clients Receiving Therapy					
Clients	4,567	4,524	982	34	-
Percent within Program	40%	60%	35%	0%	-
Number of Therapy Sessions					
Services	61,327	50,734	17,468	169	-
Percent within Program	12%	48%	6%	0%	-
<u>Therapy Sessions per Client</u> Average	13	11	18	5	-

TABLE 1-10b Vermont Agency of Human Services Department of Mental Health

MEDICATION AND MEDICAL SUPPORT AND CONSULTATION SERVICES

by Program of Service Fiscal Year 2020

	Children's <u>Services</u>	Adult MH Outpatient	Community <u>Rehabilitation</u>	Emergency	<u>VPCH</u>
<u>Total</u>					
Clients Served	11,356	7,598	2,843	8,368	102
Number of Nonresidential Services	508,443	105,271	289,023	38,234	-
Clients Receiving Medication Service					
Clients	1,245	2,198	2,156	219	-
Percent within Program	11%	29%	76%	3%	-
Number of Medication Services					
Services	4,649	10,804	16,360	421	-
Percent within Program	1%	10%	6%	1%	-
Medication Services per Client Average	4	5	8	2	_
	•	-	-	-	

TABLE 1-10c Vermont Agency of Human Services Department of Mental Health

CLINICAL ASSESSMENT SERVICES

by Program of Service Fiscal Year 2020

	Children's <u>Services</u>	Adult MH Outpatient	Community <u>Rehabilitation</u>	Emergency	<u>VPCH</u>
<u>Total</u>					
Clients Served	11,356	7,598	2,843	8,368	102
Number of Nonresidential Services	508,443	105,271	289,023	38,234	-
<u>Clients Receiving Clinical Assessmer</u> Clients	4,751	3,538	714	185	-
Percent within Program	42%	47%	25%	2%	-
Number of Clinical Assessments					
Services	6,624	4,008	780	263	-
Percent within Program	1%	4%	0%	1%	-
<u>Clinical Assessments per Client</u> Average	1	1	1	1	-

TABLE 1-11 Vermont Agency of Human Services Department of Mental Health

DAY SERVICES

by Program of Service Fiscal Year 2020

	Children's <u>Services</u>	Adult MH Outpatient	Community <u>Rehabilitation</u>	Emergency	<u>VPCH</u>
<u>Total</u>					
Clients Served	11,356	7,598	2,843	8,368	102
Number of Nonresidential Services	508,443	105,271	289,023	38,234	-
Clients Receiving Day Services					
Clients	-	63	321	-	-
Percent within Program	-	1%	11%	-	-
Number of Day Services					
Services	-	478	11,447	-	-
Percent within Program	-	0%	4%	-	-
Day Services per Client	_	8	36	_	_
Average	-	0	30	-	-

TABLE 1-12 Vermont Agency of Human Services Department of Mental Health

SERVICE PLANNING AND COORDINATION

by Program of Service Fiscal Year 2020

	Children's <u>Services</u>	Adult MH <u>Outpatient</u>	Community <u>Rehabilitation</u>	Emergency	<u>VPCH</u>			
Total								
Clients Served	11,356	7,598	2,843	8,368	102			
Number of Nonresidential Services	508,443	105,271	289,023	38,234	-			
Clients Receiving Service Planning and Coordination Services								
Clients	7,315	1,937	2,426	518	-			
Percent within Program	64%	25%	85%	6%	-			
Service Planning and Coordination Service Planning and Coordination Service Service Planning and Coordination Service Planning and Coordinatio	<u>ervices</u>							
Services	119,565	10,188	51,387	1,442	-			
Percent within Program	24%	10%	18%	4%	-			
Service Planning and Coordination Services per Client Average 16 5 21 3 -								
		5		•				

TABLE 1-13 Vermont Agency of Human Services Department of Mental Health

COMMUNITY SUPPORTS

by Program of Service Fiscal Year 2020

	Children's <u>Services</u>	Adult MH Outpatient	Community <u>Rehabilitation</u>	Emergency	<u>VPCH</u>
Total					
Clients Served	11,356	7,598	2,843	8,368	102
Number of Nonresidential Services	508,443	105,271	289,023	38,234	-
Clients Receiving Community Suppor					
Clients	8,326	2,913	2,647	1,849	-
Percent within Program	73%	38%	93%	22%	-
Number of Community Supports					
Services	310,279	28,682	173,914	7,392	-
Percent within Program	61%	27%	60%	19%	-
<u>Community Supports per Client</u> Average	37	10	66	4	-

TABLE 1-14 Vermont Agency of Human Services Department of Mental Health

EMPLOYMENT SERVICES

by Program of Service Fiscal Year 2020

	Children's <u>Services</u>	Adult MH Outpatient	Community <u>Rehabilitation</u>	Emergency	<u>VPCH</u>
<u>Total</u>					
Clients Served	11,356	7,598	2,843	8,368	102
Number of Nonresidential Services	508,443	105,271	289,023	38,234	-
Clients Receiving Employment Servic	<u>ces</u> 220	19	610	-	-
Percent within Program	2%	0%	21%	-	-
Number of Employment Services Services	2,015	220	11,391	-	-
Percent within Program	0%	0%	4%	-	-
Employment Services per Client Average	9	12	19	-	-

TABLE 1-15a Vermont Agency of Human Services Department of Mental Health

EMERGENCY/CRISIS ASSESSMENT, SUPPORT AND REFERRAL

by Program of Service Fiscal Year 2020

	Children's <u>Services</u>	Adult MH <u>Outpatient</u>	Community <u>Rehabilitation</u>	Emergency	VPCH		
Total							
Clients Served	11,356	7,598	2,843	8,368	102		
Number of Nonresidential Services	508,443	105,271	289,023	38,234	-		
Clients Receiving Emergency/Crisis Services							
Clients	550	137	551	7,230	-		
Percent within Program	5%	2%	19%	86%	-		
Number of Emergency/Crisis Service	<u>s</u>						
Services	1,118	157	5,075	28,547	-		
Percent within Program	0%	0%	2%	75%	-		
Emergency/Crisis Services per Client Average 2 1 9 4 -							
Average	2	I	9	7	-		

TABLE 1-15b Vermont Agency of Human Services Department of Mental Health

EMERGENCY/CRISIS BEDS

by Program of Service Fiscal Year 2020

	Children's <u>Services</u>	Adult MH Outpatient	Community <u>Rehabilitation</u>	Emergency	<u>VPCH</u>			
Total								
Clients Served	11,356	7,598	2,843	8,368	102			
Clients Receiving Crisis Emergency E	<u>Beds</u>							
Clients	259	114	208	105	-			
Percent within Program	2%	2%	7%	1%	-			
Days of Crisis Emergency Bed Servic	es.							
Number	2,620	996	4,321	1,425	-			
Emergency Bed Services Days per Client								
Average	10	9	21	14	-			

TABLE 1-16 Vermont Agency of Human Services Department of Mental Health

HOUSING AND HOME SUPPORTS

by Program of Service Fiscal Year 2020

	Children's <u>Services</u>	Adult MH Outpatient	Community <u>Rehabilitation</u>	Emergency	<u>VPCH</u>
<u>Total</u> Clients Served	11,356	7,598	2,843	8,368	102
	11,000	1,000	2,040	0,000	102
Clients Receiving Housing Services					
Number	121	19	238	299	102
Percent within Program	1%	0%	8%	4%	100%
Days of Housing Services					
Number	16,883	2,336	56,181	8,772	7,102
Housing Service Days per Client					
Average	140	123	236	29	70

TABLE 1-17

Vermont Agency of Human Services

Department of Mental Health

CONDITION OF CLIENTS ON TERMINATION OF SERVICES

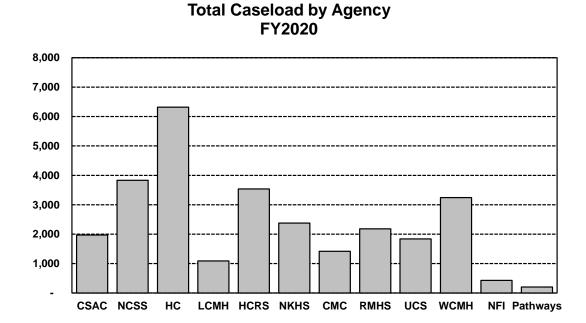
by Clients' Primary Program Assignment Fiscal Year 2020

	Children's <u>Services</u>	Adult MH <u>Outpatient</u>	Community <u>Rehabilitation</u>	<u>Unassigned</u>	VPCH		
Condition on Termination							
Improved	72%	57%	57%	24%	-		
Unchanged	25%	40%	34%	72%	-		
Worse	3%	4%	8%	4%	-		
Total	100%	100%	100%	100%	-		
Condition on Termination Data ReportedNumber72730861222-							
Percent of Discharged Clients	81%	67%	69%	68%	-		
<u>No Condition on Termination Data</u> Number	174	152	27	106			
Percent of Discharged Clients	19%	33%	31%	32%	-		
Total Discharges							
Number	901	460	88	328	-		
Discharge Rate (% of all Clients)	8%	7%	4%	6%	-		

See notes 1, 3 and especially 18.

Part 2: Community Programs

COMMUNITY PROGRAMS



- 25 -

TABLE 2-1 Vermont Agency of Human Services Department of Mental Health

PROGRAM OF SERVICE OF CLIENTS

Who Were Served Each Month by Designated Agencies Fiscal Year 2020

_	Program of Service									
Month	Children's <u>Services</u>	Adult MH <u>Outpatient</u>	Community <u>Rehabilitation</u>	Emergency <u>Services</u>	Total					
July	5,098	3,221	2,293	967	11,579					
August	5,464	3,142	2,284	908	11,798					
September	6,149	3,127	2,286	1,025	12,587					
October	6,712	2,949	2,271	1,328	13,260					
November	6,703	2,778	2,244	1,148	12,873					
December	6,797	2,793	2,161	1,212	12,963					
January	7,126	3,028	2,197	1,322	13,673					
February	7,077	2,935	2,173	1,245	13,430					
March	7,142	3,041	2,193	1,178	13,554					
April	6,594	2,846	2,183	979	12,602					
Мау	6,503	2,718	2,133	1,033	12,387					
June	6,315	2,896	2,159	1,086	12,456					
Monthly Average	6,473	2,956	2,215	1,119	12,764					

Clients served by more than one program of service during the fiscal year have been counted toward the number of clients served by each program, but only once toward the overall total.

See notes 1 and 3.

TABLE 2-2 Vermont Agency of Human Services Department of Mental Health

PRIMARY PROGRAM ASSIGNMENT OF CLIENTS

Who Were Served Each Month by Designated Agencies Fiscal Year 2020

_	Primary Program Assignment									
<u>Month</u>	Children's <u>Services</u>	Adult MH <u>Outpatient</u>	Community <u>Rehabilitation</u>	<u>Unassigned</u>	<u>Total</u>					
July	4,966	3,111	2,209	2,802	13,088					
August	5,346	3,027	2,200	2,784	13,357					
September	6,027	3,028	2,197	2,751	14,003					
October	6,542	2,803	2,198	2,689	14,232					
November	6,548	2,631	2,180	2,672	14,031					
December	6,622	2,655	2,069	2,695	14,041					
January	6,926	2,883	2,102	2,712	14,623					
February	6,870	2,796	2,070	2,734	14,470					
March	6,932	2,880	2,091	2,773	14,676					
April	6,409	2,704	2,078	2,668	13,859					
Мау	6,301	2,598	2,029	2,565	13,493					
June	6,108	2,775	2,034	2,488	13,405					
Monthly Average	6,300	2,824	2,121	2,694	13,940					

See notes 1 and 3.

TABLE 2-3 Vermont Agency of Human Services Department of Mental Health

AGE AND GENDER OF CLIENTS SERVED

Community Service Providers Designated Agencies Fiscal Year 2020

	Clients Age								Gender		
	<u>Served</u>	<u>0 - 6</u>	<u>7 - 12</u>	<u>13 - 19</u>	<u>20 - 34</u>	<u>35 - 49</u>	<u>50 - 64</u>	<u>65 +</u>	Male	Female	
OVERALL	25,261	9%	17%	21%	19%	15%	14%	6%	50%	50%	
Designated Age	ncy										
CSAC (Addison)	1,802	13%	17%	22%	17%	9%	13%	9%	47%	53%	
NCSS (Northwest)	3,524	17%	19%	21%	15%	12%	11%	6%	51%	49%	
HC (Chittenden)	5,533	8%	16%	26%	20%	15%	11%	5%	53%	47%	
LCMH (Lamoille)	961	4%	16%	23%	20%	17%	13%	7%	49%	51%	
HCRS (Southeast)	3,128	6%	19%	19%	20%	15%	15%	5%	50%	50%	
NKHS (Northeast)	1,946	5%	12%	14%	21%	19%	21%	9%	49%	51%	
CMC (Orange)	1,417	5%	15%	22%	21%	15%	15%	7%	48%	52%	
RMHS (Rutland)	1,811	14%	21%	21%	13%	11%	13%	7%	52%	48%	
UCS (Bennington)	1,631	4%	15%	17%	22%	17%	17%	6%	46%	54%	
WCMH (Washington)	2,878	6%	14%	16%	22%	18%	16%	9%	50%	50%	
Northeastern Family Institute	428	6%	25%	68%	1%	-	-	-	42%	58%	
Pathways	202	-	-	-	17%	38%	37%	8%	61%	39%	

TABLE 2-4 Vermont Agency of Human Services Department of Mental Health

RESPONSIBILITY FOR FEE OF CLIENTS SERVED

Designated Agencies Fiscal Year 2020

	_	Responsibility for Fee									
	Total			Other	State	Unknown/					
	Clients Served	Medicaid	Medicare	Insurance	Agency	<u>Uninsured</u>					
OVERALL	25,261	65%	13%	19%	4%	14%					
Designated Age	ency										
CSAC (Addison)	1,802	64%	15%	28%	2%	7%					
NCSS (Northwest)	3,524	50%	11%	21%	-	18%					
HC (Chittenden)	5,533	57%	11%	23%	3%	24%					
LCMH (Lamoille)	961	66%	14%	13%	-	22%					
HCRS (Southeast)	3,128	74%	18%	19%	8%	8%					
NKHS (Northeast)	1,946	77%	8%	9%	-	13%					
CMC (Orange)	1,417	60%	9%	21%	4%	15%					
RMHS (Rutland)	1,811	77%	19%	15%	1%	5%					
UCS (Bennington)	1,631	64%	18%	19%	16%	9%					
WCMH (Washington)	2,878	74%	18%	17%	1%	10%					
Northeastern Family Institute	428	64%	-	15%	20%	3%					
Pathways	202	100%	-	-	-	-					

See notes 2, 3 and especially 6.

TABLE 2-5 Vermont Agency of Human Services Department of Mental Health

DIAGNOSIS OF CLIENTS SERVED

Designated Agencies Fiscal Year 2020

<u>ICD 10</u>	Total Clients Served	No Dx Data	Physiological Conditions	Psychoactive Substance	Schizophrenia Non- Mood Psych S Non-	Mood Disorders	Anxiety Other Nonpsy	Behavioral Syndromes	Disorders of Adult Personality of Adult	Intellectual Disabilities	Pervasive Specific Dev	Beh Emotion Disorder/Chila	Unspecified Mental Disorder	Reported. <u>N</u>
OVERALL	25,261	10%	1%	15%	8%	34%	62%	1%	5%	2%	5%	15%	0%	22,697
Designated Age	ncy													
CSAC (Addison)	1,802	15%	1%	8%	6%	38%	60%	1%	2%	1%	7%	14%	0%	1,524
NCSS (Northwest)	3,524	16%	1%	9%	4%	23%	68%	1%	4%	2%	7%	15%	-	2,955
HC (Chittenden)	5,533	12%	1%	20%	10%	28%	60%	1%	3%	2%	7%	17%	1%	4,853
LCMH (Lamoille)	961	-	1%	13%	6%	28%	72%	1%	3%	2%	5%	10%	0%	957
HCRS (Southeast)	3,128	6%	1%	16%	9%	46%	57%	1%	5%	2%	5%	15%	0%	2,945
NKHS (Northeast)	1,946	3%	2%	20%	11%	38%	68%	1%	9%	1%	4%	19%	0%	1,889
CMC (Orange)	1,417	29%	0%	4%	7%	21%	57%	0%	7%	0%	2%	8%	0%	1,007
RMHS (Rutland)	1,811	9%	1%	15%	12%	40%	61%	1%	6%	2%	4%	17%	2%	1,646
UCS (Bennington)	1,631	5%	1%	18%	6%	44%	69%	1%	6%	1%	3%	18%	-	1,546
WCMH (Washington)	2,878	4%	1%	16%	10%	36%	61%	0%	4%	2%	3%	12%	0%	2,775
Northeastern Family Institute	428	7%	-	4%	0%	47%	69%	1%	4%	1%	4%	31%	-	398
Pathways	202	-	0%	1%	22%	28%	41%	-	3%	-	-	3%	-	202

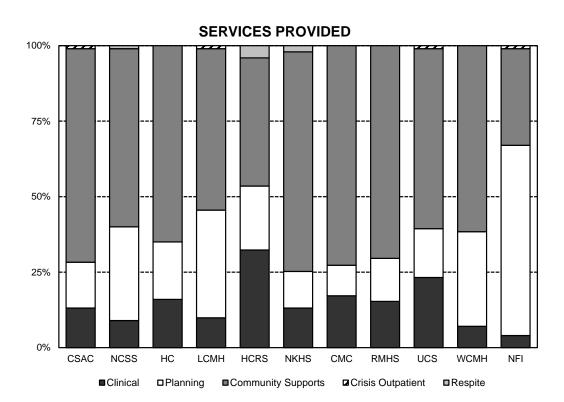
As clients may have as many as four diagnoses reported, diagnostic groups do not represent an unduplicated count of clients served.

TABLE 2-6 Vermont Agency of Human Services Department of Mental Health

LENGTH OF STAY OF CLIENTS SERVED

Designated Agencies Fiscal Year 2020

				_				
	Total		Current	Previous	3 - 5	6 - 10	11+	_
	Clients	No	Fiscal	Fiscal	Years	Years	Years	Reported
	<u>Served</u>	<u>Data</u>	Year	Year	<u>Earlier</u>	<u>Earlier</u>	<u>Earlier</u>	<u>N</u>
OVERALL	25,261	5%	39%	19%	19%	12%	11%	24,004
Designated Ager	ICY							
CSAC (Addison)	1,802	1%	36%	19%	21%	12%	12%	1,779
NCSS (Northwest)	3,524	0%	49%	22%	17%	6%	6%	3,517
HC (Chittenden)	5,533	13%	26%	15%	21%	17%	21%	4,790
LCMH (Lamoille)	961	1%	53%	16%	15%	16%	1%	949
HCRS (Southeast)	3,128	7%	32%	25%	22%	11%	10%	2,917
NKHS (Northeast)	1,946	-	31%	19%	17%	16%	17%	1,946
CMC (Orange)	1,417	14%	37%	24%	18%	14%	7%	1,223
RMHS (Rutland)	1,811	2%	48%	19%	20%	6%	7%	1,772
UCS (Bennington)	1,631	1%	53%	17%	15%	7%	9%	1,617
WCMH (Washington)	2,878	0%	42%	20%	20%	9%	8%	2,871
Northeastern Family Institute	428	2%	73%	13%	10%	4%	-	421
Pathways	202	-	5%	2%	9%	82%	1%	202



2A: Children's Services Programs

TABLE 2A-1 Vermont Agency of Human Services Department of Mental Health CHILDREN'S SERVICES PROGRAMS

AGE AND GENDER OF CLIENTS SERVED

Designated Agencies Fiscal Year 2020

	Clients Age								Gender	
	<u>Served</u>	<u>0 - 6</u>	<u>7 - 12</u>	<u>13 - 19</u>	<u>20 - 34</u>	<u>35 - 49</u>	<u>50 - 64</u>	<u>65 +</u>	Male	<u>Female</u>
OVERALL	10,870	19%	37%	39%	4%	1%	1%	-	55%	45%
Designated Age	ncy									
CSAC (Addison)	940	24%	33%	38%	5%	-	-	-	53%	47%
NCSS (Northwest)	1,891	30%	34%	32%	3%	-	-	-	58%	42%
HC (Chittenden)	2,487	16%	30%	40%	6%	3%	2%	1%	55%	45%
LCMH (Lamoille)	380	10%	40%	49%	1%	-	-	-	55%	45%
HCRS (Southeast)	1,221	16%	47%	36%	2%	-	-	-	54%	46%
NKHS (Northeast)	486	18%	45%	35%	2%	-	-	-	63%	37%
CMC (Orange)	578	11%	34%	47%	8%	-	-	-	51%	49%
RMHS (Rutland)	970	26%	39%	35%	-	-	-	-	55%	45%
UCS (Bennington)	508	13%	48%	38%	1%	-	-	-	55%	45%
WCMH (Washington)	981	17%	41%	39%	3%	-	-	-	59%	41%
Northeastern Family Institute	428	6%	25%	68%	1%	-	-	-	42%	58%

TABLE 2A-2 Vermont Agency of Human Services Department of Mental Health CHILDREN'S SERVICES PROGRAMS

RESPONSIBILITY FOR FEE OF CLIENTS SERVED

Designated Agencies Fiscal Year 2020

	_	Responsibility for Fee								
	Total			Other	State	Unknown/				
	Clients Served	<u>Medicaid</u>	Medicare	Insurance	Agency	<u>Uninsured</u>				
OVERALL	10,870	79%	1%	17%	3%	7%				
Designated Age	ency									
CSAC (Addison)	940	79%	0%	18%	0%	5%				
NCSS (Northwest)	1,891	67%	0%	16%	-	16%				
HC (Chittenden)	2,487	77%	3%	27%	5%	5%				
LCMH (Lamoille)	380	81%	-	13%	-	12%				
HCRS (Southeast)	1,221	83%	-	15%	9%	5%				
NKHS (Northeast)	486	93%	-	3%	-	4%				
CMC (Orange)	578	79%	-	14%	-	9%				
RMHS (Rutland)	970	90%	0%	13%	-	2%				
UCS (Bennington)	508	89%	0%	10%	-	3%				
WCMH (Washington)	981	85%	0%	14%	4%	5%				
Northeastern Family Institute	428	64%	-	15%	20%	3%				

See notes 2, 3 and especially 6.

TABLE 2A-3 Vermont Agency of Human Services Department of Mental Health CHILDREN'S SERVICES PROGRAMS

DIAGNOSIS OF CLIENTS SERVED

Designated Agencies Fiscal Year 2020

ICD 10	^{Total} Clients Served	No Dx Data	Physiological Conditions	Psychoactive Substance	Schizophrenia Non- Mood Psych Con-	Mood Disorders	Anxiety Other Nonpsy	Behavioral Syndromes	Disorders of Adult Personality of Adult	Intellectual Disabilities	Pervasive Specific Dev	Beh Emotion Disorders/Childer	Unspecified Mental Disorder	Reported_ <u>N</u>
OVERALL	10,870	10%	-	2%	-	19%	72%	1%	2%	3%	10%	29%	-	9,750
<u>Designated Age</u> CSAC (Addison)	e <u>ncy</u> 940	20%	-	2%	-	15%	69%	1%	1%	2%	12%	25%		753
NCSS (Northwest)	1,891	16%	-	2%	-	13%	70%	-	1%	3%	13%	26%	-	1,588
HC (Chittenden)	2,487	4%	-	5%	1%	20%	73%	1%	1%	4%	14%	28%	-	2,393
LCMH (Lamoille)	380	-	1%	1%	-	13%	78%	1%	1%	4%	11%	20%	-	378
HCRS (Southeast)	1,221	9%	-	2%	1%	29%	71%	1%	2%	3%	9%	36%	-	1,108
NKHS (Northeast)	486	10%	1%	-	-	13%	74%	-	2%	-	9%	35%	-	438
CMC (Orange)	578	25%	-	-	-	9%	70%	-	2%	-	3%	17%	-	434
RMHS (Rutland)	970	13%	-	1%	-	24%	72%	1%	3%	2%	6%	32%	-	841
UCS (Bennington)	508	5%	1%	1%	-	21%	72%	-	2%	2%	7%	38%	-	485
WCMH (Washington)	981	5%	-	2%	1%	16%	72%	-	1%	2%	7%	26%	-	934
Northeastern Family Institute	428	7%	-	4%	-	47%	69%	1%	4%	1%	4%	31%	-	398

As clients may have as many as four diagnoses reported, diagnostic groups do not represent an unduplicated count of clients served. See notes 2, 3 and 7.

- 37 -

TABLE 2A-4 Vermont Agency of Human Services Department of Mental Health CHILDREN'S SERVICES PROGRAMS

LENGTH OF STAY OF CLIENTS SERVED

Designated Agencies Fiscal Year 2020

				_				
	Total		Current	Previous	3 - 5	6 - 10	11+	
	Clients	No	Fiscal	Fiscal	Years	Years	Years	Reported
	Served	<u>Data</u>	Year	Year	<u>Earlier</u>	Earlier	<u>Earlier</u>	<u>N</u>
OVERALL	10,870	0%	35%	23%	25%	12%	4%	10,831
Designated Agen	icy							
CSAC (Addison)	940	0%	36%	21%	26%	14%	4%	937
NCSS (Northwest)	1,891	0%	41%	27%	23%	8%	2%	1,888
HC (Chittenden)	2,487	0%	19%	18%	29%	23%	11%	2,485
LCMH (Lamoille)	380	1%	50%	17%	19%	12%	1%	375
HCRS (Southeast)	1,221	0%	32%	30%	26%	10%	2%	1,217
NKHS (Northeast)	486	-	34%	25%	25%	14%	2%	486
CMC (Orange)	578	0%	35%	28%	23%	13%	2%	577
RMHS (Rutland)	970	1%	42%	25%	27%	6%	1%	960
UCS (Bennington)	508	0%	43%	27%	24%	6%	1%	506
WCMH (Washington)	981	0%	39%	26%	23%	10%	1%	979
Northeastern Family Institute	428	2%	73%	13%	10%	4%	-	421

TABLE 2A-5 Vermont Agency of Human Services Department of Mental Health CHILDREN'S SERVICES PROGRAMS

CLINICAL INTERVENTIONS

Designated Agencies Fiscal Year 2020

	Total Clients <u>Served</u>	Clients R Clinical Int <u>Number</u>	•	Number of Clinical <u>Interventions</u>	Services as Percentage of all Children's Non- <u>Residential Services</u>	Clinical Interventions <u>Per Client</u>
OVERALL	11,356	7,557	67%	72,600	14%	10
Designated Ager	ncy					
CSAC (Addison)	858	586	68%	4,379	13%	7
NCSS (Northwest)	1,948	1,344	69%	7,790	9%	6
HC (Chittenden)	2,793	1,889	68%	22,624	16%	12
LCMH (Lamoille)	390	215	55%	2,117	10%	10
HCRS (Southeast)	1,283	1,024	80%	14,818	32%	14
NKHS (Northeast)	540	262	49%	1,727	13%	7
CMC (Orange)	555	452	81%	4,522	17%	10
RMHS (Rutland)	1,003	697	69%	4,537	15%	7
UCS (Bennington)	515	371	72%	3,553	23%	10
WCMH (Washington)	1,043	667	64%	6,108	7%	9
Northeastern Family Institute	428	50	12%	425	4%	8

TABLE 2A-5a Vermont Agency of Human Services Department of Mental Health CHILDREN'S SERVICES PROGRAMS

INDIVIDUAL, FAMILY, AND GROUP THERAPY

Designated Agencies Fiscal Year 2020

	Total Clients <u>Served</u>	Clients R The <u>Number</u>	eceiving rapy <u>Percent</u>	Number of Therapy <u>Sessions</u>	Services as Percentage of all Children's Non- <u>Residential Services</u>	Therapy Sessions <u>Per Client</u>
OVERALL	11,356	4,567	40%	61,327	12%	13
Designated Ager	<u>ICY</u>					
CSAC (Addison)	858	360	42%	3,670	11%	10
NCSS (Northwest)	1,948	639	33%	5,907	7%	9
HC (Chittenden)	2,793	1,269	45%	20,625	14%	16
LCMH (Lamoille)	390	127	33%	1,682	8%	13
HCRS (Southeast)	1,283	841	66%	13,425	29%	16
NKHS (Northeast)	540	129	24%	1,109	8%	9
CMC (Orange)	555	367	66%	4,116	16%	11
RMHS (Rutland)	1,003	371	37%	3,754	12%	10
UCS (Bennington)	515	174	34%	2,097	14%	12
WCMH (Washington)	1,043	265	25%	4,560	5%	17
Northeastern Family Institute	428	25	6%	382	4%	15

TABLE 2A-5b Vermont Agency of Human Services Department of Mental Health CHILDREN'S SERVICES PROGRAMS

MEDICATION AND MEDICAL SUPPORT AND CONSULTATION SERVICES

Designated Agencies Fiscal Year 2020

	Total Clients <u>Served</u>	Clients R Medicatior <u>Number</u>	-	Number of Medication <u>Services</u>	Services as Percentage of all Children's Non- <u>Residential Services</u>	Medication Services <u>Per Client</u>
OVERALL	11,356	1,245	11%	4,649	1%	4
Designated Ager	<u>ICY</u>					
CSAC (Addison)	858	106	12%	280	1%	3
NCSS (Northwest)	1,948	201	10%	725	1%	4
HC (Chittenden)	2,793	222	8%	708	0%	3
LCMH (Lamoille)	390	40	10%	204	1%	5
HCRS (Southeast)	1,283	145	11%	697	2%	5
NKHS (Northeast)	540	97	18%	408	3%	4
CMC (Orange)	555	68	12%	143	1%	2
RMHS (Rutland)	1,003	85	8%	302	1%	4
UCS (Bennington)	515	62	12%	159	1%	3
WCMH (Washington)	1,043	219	21%	1,023	1%	5
Northeastern Family Institute	428	-	-	-	-	-

TABLE 2A-5c Vermont Agency of Human Services Department of Mental Health CHILDREN'S SERVICES PROGRAMS

CLINICAL ASSESSMENT SERVICES

Designated Agencies Fiscal Year 2020

	Total Clients <u>Served</u>	Clients R Clinical As <u>Number</u>	•	Number of Clinical <u>Assessments</u>	Services as Percentage of all Children's Non- <u>Residential Services</u>	Clinical Assessment <u>Per Client</u>
OVERALL	11,356	4,751	42%	6,624	1%	1
Designated Agen	cy					
CSAC (Addison)	858	385	45%	429	1%	1
NCSS (Northwest)	1,948	1,043	54%	1,158	1%	1
HC (Chittenden)	2,793	922	33%	1,291	1%	1
LCMH (Lamoille)	390	140	36%	231	1%	2
HCRS (Southeast)	1,283	588	46%	696	2%	1
NKHS (Northeast)	540	177	33%	210	2%	1
CMC (Orange)	555	257	46%	263	1%	1
RMHS (Rutland)	1,003	450	45%	481	2%	1
UCS (Bennington)	515	287	56%	1,297	8%	5
WCMH (Washington)	1,043	475	46%	525	1%	1
Northeastern Family Institute	428	27	6%	43	0%	2

TABLE 2A-6 Vermont Agency of Human Services Department of Mental Health CHILDREN'S SERVICES PROGRAMS

SERVICE PLANNING AND COORDINATION

Designated Agencies Fiscal Year 2020

	Total Clients <u>Served</u>	Clients R Planning <u>Number</u>	-	Number of Planning <u>Services</u>	Services as Percentage of all Children's Non- <u>Residential Services</u>	Planning Services <u>Per Client</u>
OVERALL	11,356	7,315	64%	119,565	24%	16
Designated Ager	<u>ncy</u>					
CSAC (Addison)	858	373	43%	4,745	15%	13
NCSS (Northwest)	1,948	1,469	75%	25,956	31%	18
HC (Chittenden)	2,793	1,728	62%	26,837	19%	16
LCMH (Lamoille)	390	274	70%	7,612	36%	28
HCRS (Southeast)	1,283	879	69%	9,748	21%	11
NKHS (Northeast)	540	348	64%	1,661	12%	5
CMC (Orange)	555	372	67%	2,623	10%	7
RMHS (Rutland)	1,003	700	70%	4,315	14%	6
UCS (Bennington)	515	303	59%	2,453	16%	8
WCMH (Washington)	1,043	711	68%	26,976	31%	38
Northeastern Family Institute	428	158	37%	6,639	63%	42

TABLE 2A-7 Vermont Agency of Human Services Department of Mental Health CHILDREN'S SERVICES PROGRAMS

COMMUNITY SUPPORTS

Designated Agencies Fiscal Year 2020

	Total Clients <u>Served</u>	Clients R Support 3 <u>Number</u>	•	Number of Community <u>Support Services</u>	Services as Percentage of all Children's Non- <u>Residential Services</u>	Support Services <u>Per Client</u>
OVERALL	11,356	8,326	73%	310,279	61%	37
Designated Ager	<u>ICY</u>					
CSAC (Addison)	858	579	67%	22,821	70%	39
NCSS (Northwest)	1,948	1,432	74%	49,085	59%	34
HC (Chittenden)	2,793	1,802	65%	92,702	65%	51
LCMH (Lamoille)	390	309	79%	11,510	54%	37
HCRS (Southeast)	1,283	1,000	78%	19,217	42%	19
NKHS (Northeast)	540	477	88%	9,878	72%	21
CMC (Orange)	555	503	91%	18,659	72%	37
RMHS (Rutland)	1,003	843	84%	21,031	69%	25
UCS (Bennington)	515	430	83%	9,097	59%	21
WCMH (Washington)	1,043	856	82%	52,944	61%	62
Northeastern Family Institute	428	95	22%	3,335	32%	35

TABLE 2A-8a Vermont Agency of Human Services Department of Mental Health CHILDREN'S SERVICES PROGRAMS

EMERGENCY/CRISIS ASSESSMENT, SUPPORT AND REFERRAL

Designated Agencies Fiscal Year 2020

	Total Clients <u>Served</u>		Clients ReceivingNumber oferg./Crisis ServicesEmerg./CrisisnberPercentServices		Services as Percentage of all Children's Non- <u>Residential Services</u>	Emerg./Crisis Services <u>Per Client</u>
OVERALL	11,356	550	5%	1,118	0%	2
Designated Agen	<u>cy</u>					
CSAC (Addison)	858	110	13%	223	1%	2
NCSS (Northwest)	1,948	-	-	-	-	-
HC (Chittenden)	2,793	-	-	-	-	-
LCMH (Lamoille)	390	100	26%	161	1%	2
HCRS (Southeast)	1,283	53	4%	67	-	1
NKHS (Northeast)	540	17	3%	21	-	1
CMC (Orange)	555	-	-	-	-	-
RMHS (Rutland)	1,003	52	5%	95	-	2
UCS (Bennington)	515	79	15%	225	1%	3
WCMH (Washington)	1,043	110	11%	205	-	2
Northeastern Family Institute	428	29	7%	121	1%	4

TABLE 2A-8b Vermont Agency of Human Services Department of Mental Health CHILDREN'S SERVICES PROGRAMS

EMERGENCY/CRISIS BEDS

Designated Agencies Fiscal Year 2020

	Total Clients <u>Served</u>	Clients Receiving Emerg./Crisis Bed Services <u>Number Percent</u>		Days of Emerg./Crisis <u>Bed Services</u>	Emergency/Crisis Bed Days <u>Per Client</u>
OVERALL	11,356	259	2%	2,620	10
<u>Designated Agency</u> CSAC (Addison)	۷ 858	-	-		-
NCSS (Northwest)	1,948	-	-	-	-
HC (Chittenden)	2,793	24	1%	230	10
LCMH (Lamoille)	390	-	-	-	-
HCRS (Southeast)	1,283	-	-	-	-
NKHS (Northeast)	540	-	-	-	-
CMC (Orange)	555	-	-	-	-
RMHS (Rutland)	1,003	-	-	-	-
UCS (Bennington)	515	-	-	-	-
WCMH (Washington)	1,043	1	0%	2	2
Northeastern Family Institute	428	234	55%	2,388	10

TABLE 2A-9 Vermont Agency of Human Services Department of Mental Health CHILDREN'S SERVICES PROGRAMS

HOUSING AND HOME SUPPORTS

Designated Agencies Fiscal Year 2020

	Total Clients <u>Served</u>		Clients Receiving Housing & Home Supports <u>Number Percent</u>		Housing & Home Support Days <u>Per Client</u>
OVERALL	11,356	121	1%	16,883	140
<u>Designated Agency</u> CSAC (Addison)	<u>/</u> 858	-	-	-	-
NCSS (Northwest)	1,948	-	-	-	-
HC (Chittenden)	2,793	21	1%	3,294	157
LCMH (Lamoille)	390	-	-	-	-
HCRS (Southeast)	1,283	-	-	-	-
NKHS (Northeast)	540	-	-	-	-
CMC (Orange)	555	-	-	-	-
RMHS (Rutland)	1,003	-	-	-	-
UCS (Bennington)	515	-	-	-	-
WCMH (Washington)	1,043	48	5%	5,501	115
Northeastern Family Institute	428	52	12%	8,088	156

TABLE 2A-10 Vermont Agency of Human Services Department of Mental Health CHILDREN'S SERVICES PROGRAMS

RESPITE SERVICES

Designated Agencies Fiscal Year 2020

	Total Clients <u>Served</u>	Clients R Respite <u>Number</u>	-	Number of Respite <u>Services</u>	Services as Percentage of all Children's Non- <u>Residential Services</u>	Respite Services <u>Per Client</u>
OVERALL	11,356	286	3%	2,866	1%	10
Designated Ager	<u>icy</u>					
CSAC (Addison)	858	4	0%	22	0%	5
NCSS (Northwest)	1,948	51	3%	663	1%	13
HC (Chittenden)	2,793	7	-	23	-	3
LCMH (Lamoille)	390	-	-	-	-	-
HCRS (Southeast)	1,283	184	14%	1,604	4%	9
NKHS (Northeast)	540	16	3%	253	2%	16
CMC (Orange)	555	7	1%	75	-	11
RMHS (Rutland)	1,003	13	1%	137	-	11
UCS (Bennington)	515	-	-	-	-	-
WCMH (Washington)	1,043	4	-	89	-	22
Northeastern Family Institute	428	-	-	-	-	-

2B: Adult Mental Health Outpatient Programs

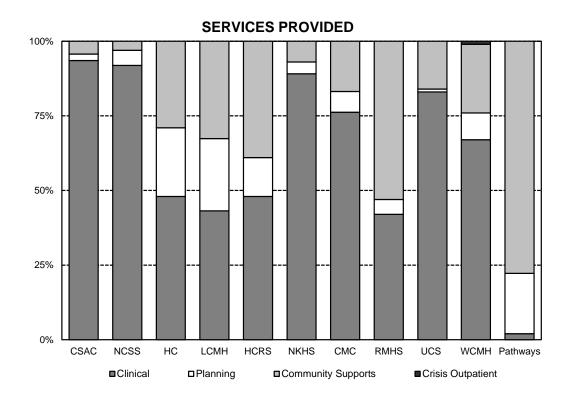


TABLE 2B-1 Vermont Agency of Human Services Department of Mental Health ADULT MENTAL HEALTH OUTPATIENT PROGRAMS

AGE AND GENDER OF CLIENTS SERVED

Designated Agencies Fiscal Year 2020

	Clients		Age						Gender		
	<u>Served</u>	<u>0 - 12</u>	<u>13 - 19</u>	<u>20 - 34</u>	<u> 35 - 49</u>	<u>50 - 64</u>	<u>65 +</u>	Male	Female		
OVERALL	6,376	-	3%	32%	27%	25%	13%	41%	59%		
Designated Age	ency										
CSAC (Addison)	570	-	4%	33%	20%	23%	19%	37%	63%		
NCSS (Northwest)	769	-	2%	36%	27%	21%	14%	38%	62%		
HC (Chittenden)	311	5%	6%	39%	24%	13%	10%	44%	56%		
LCMH (Lamoille)	156	-	3%	34%	31%	19%	13%	35%	65%		
HCRS (Southeast)	824	-	3%	33%	28%	27%	10%	45%	55%		
NKHS (Northeast)	870	-	1%	25%	31%	30%	12%	40%	60%		
CMC (Orange)	563	-	1%	32%	29%	26%	11%	43%	57%		
RMHS (Rutland)	313	-	4%	33%	19%	27%	17%	45%	55%		
UCS (Bennington)	717	-	4%	35%	28%	26%	8%	40%	60%		
WCMH (Washington)	1,138	0%	3%	32%	29%	22%	13%	39%	61%		
Pathways	145	-	-	16%	37%	39%	8%	58%	42%		

See notes 2, 3 and 4

TABLE 2B-2 Vermont Agency of Human Services Department of Mental Health ADULT MENTAL HEALTH OUTPATIENT PROGRAMS

RESPONSIBILITY FOR FEE OF CLIENTS SERVED

Designated Agencies Fiscal Year 2020

	Responsibility for Fee								
	Total			Other	State	Unknown/			
	Clients Served	Medicaid	Medicare	Insurance	Agency	<u>Uninsured</u>			
OVERALL	6,376	58%	22%	27%	4%	9%			
Designated Age	ency								
CSAC (Addison)	570	39%	29%	49%	4%	4%			
NCSS (Northwest)	769	33%	20%	40%	-	8%			
HC (Chittenden)	311	58%	17%	30%	3%	12%			
LCMH (Lamoille)	156	61%	27%	26%	-	8%			
HCRS (Southeast)	824	67%	29%	23%	13%	8%			
NKHS (Northeast)	870	69%	10%	11%	-	19%			
CMC (Orange)	563	50%	18%	35%	0%	12%			
RMHS (Rutland)	313	54%	34%	20%	2%	8%			
UCS (Bennington)	717	67%	24%	25%	16%	4%			
WCMH (Washington)	1,138	65%	23%	24%	0%	9%			
Pathways	145	100%	-	-	-	-			

See notes 2, 3 and especially 6.

TABLE 2B-3 Vermont Agency of Human Services Department of Mental Health ADULT MENTAL HEALTH OUTPATIENT PROGRAMS

DIAGNOSIS OF CLIENTS SERVED

	Designated Agencies Fiscal Year 2020													
<u>ICD 10</u>	Total Clients Served	No D _{X Data}	Physiological Conditions	Psychoactive Substance	Schizophrenia Non- Mood Psych 2	Mood Disorders	Anxiety Other Nonpsy Mental Disord	Behavioral Syndromes	Disorders of Adult Personality	Intellectual Disabilities	Pervasive Specific Dev	Beh Emotion Disorders/Christ	Unspecified Mental Disorder	Reported_ <u>N</u>
OVERALL	6,376	5%	1%	21%	5%	51%	66%	1%	6%	1%	1%	7%	0%	6,048
<u>Designated Age</u> CSAC (Addison)	<u>ency</u> 570	2%	1%	12%	3%	65%	58%	2%	2%	1%	1%	4%	-	560
NCSS (Northwest)	769	1%	1%	14%	2%	41%	73%	1%	6%	1%	1%	2%	-	765
HC (Chittenden)	311	7%	1%	30%	4%	36%	68%	-	6%	-	4%	9%	1%	288
LCMH (Lamoille)	156	-	1%	22%	2%	60%	63%	1%	6%	-	1%	3%	-	156
HCRS (Southeast)	824	4%	1%	28%	6%	50%	64%	1%	5%	2%	2%	3%	-	788
NKHS (Northeast)	870	1%	2%	30%	9%	59%	64%	1%	13%	-	1%	20%	-	865
CMC (Orange)	563	30%	1%	3%	6%	28%	54%	-	10%	-	1%	0%	-	394
RMHS (Rutland)	313	4%	1%	31%	6%	62%	73%	1%	6%	3%	1%	4%	7%	302
UCS (Bennington)	717	7%	1%	26%	3%	63%	69%	1%	6%	1%	2%	9%	-	670
WCMH (Washington)	1,138	2%	1%	21%	3%	50%	68%	-	3%	-	1%	1%	-	1,115
Pathways	145	-	1%	1%	8%	33%	50%	-	3%	-	-	3%	-	145

As clients may have as many as four diagnoses reported, diagnostic groups do not represent an unduplicated count of clients served. See notes 2, 3 and 7.

TABLE 2B-4 Vermont Agency of Human Services Department of Mental Health ADULT MENTAL HEALTH OUTPATIENT PROGRAMS

LENGTH OF STAY OF CLIENTS SERVED

Designated Agencies Fiscal Year 2020

				Yea	ar of Admiss	ion		
	Total		Current	Previous	3 - 5	6 - 10	11+	
	Clients	No	Fiscal	Fiscal	Years	Years	Years	Reported
	<u>Served</u>	<u>Data</u>	Year	Year	<u>Earlier</u>	<u>Earlier</u>	<u>Earlier</u>	<u>N</u>
OVERALL	6,376	0%	40%	22%	17%	12%	9%	6,358
Designated Age	ncy							
CSAC (Addison)	570	0%	32%	22%	20%	11%	15%	569
NCSS (Northwest)	769	-	51%	24%	13%	5%	6%	769
HC (Chittenden)	311	1%	40%	22%	14%	8%	16%	309
LCMH (Lamoille)	156	1%	41%	28%	15%	12%	3%	155
HCRS (Southeast)	824	-	36%	29%	17%	8%	9%	824
NKHS (Northeast)	870	-	19%	19%	19%	20%	23%	870
CMC (Orange)	563	0%	44%	23%	16%	14%	4%	561
RMHS (Rutland)	313	1%	58%	23%	16%	2%	1%	309
UCS (Bennington)	717	1%	53%	16%	14%	7%	10%	711
WCMH (Washington)	1,138	-	44%	21%	22%	9%	4%	1,136
Pathways	145	-	6%	1%	6%	86%	1%	145

TABLE 2B-5 Vermont Agency of Human Services Department of Mental Health ADULT MENTAL HEALTH OUTPATIENT SERVICES

CLINICAL INTERVENTIONS

Designated Agencies Fiscal Year 2020

	Total Clients <u>Served</u>	Clients R Clinical Int <u>Number</u>	-	Number of Clinical Interventions	Services as Percentage of all Adult Outpt Non- <u>Residential Services</u>	Clinical Interventions <u>Per Client</u>			
OVERALL	7,598	6,712	88%	65,546	62%	10			
Designated Agency									
CSAC (Addison)	654	620	95%	6,169	87%	10			
NCSS (Northwest)	916	878	96%	9,588	91%	11			
HC (Chittenden)	623	453	73%	2,812	48%	6			
LCMH (Lamoille)	213	184	86%	1,618	41%	9			
HCRS (Southeast)	921	776	84%	5,645	48%	7			
NKHS (Northeast)	991	967	98%	8,363	90%	9			
CMC (Orange)	662	642	97%	8,456	77%	13			
RMHS (Rutland)	377	258	68%	1,846	42%	7			
UCS (Bennington)	798	720	90%	7,051	83%	10			
WCMH (Washington)	1,245	1,107	89%	13,718	67%	12			
Pathways	198	107	54%	280	2%	3			

TABLE 2B-5a Vermont Agency of Human Services Department of Mental Health ADULT MENTAL HEALTH OUTPATIENT SERVICES

INDIVIDUAL, FAMILY, AND GROUP THERAPY

Designated Agencies Fiscal Year 2020

	Total Clients <u>Served</u>	Clients R The <u>Number</u>	eceiving rapy <u>Percent</u>	Number of Therapy <u>Sessions</u>	Services as Percentage of all Adult Outpt Non- <u>Residential Services</u>	Therapy Sessions <u>Per Client</u>
OVERALL	7,598	4,524	60%	50,734	48%	11
Designated Age	ncy					
CSAC (Addison)	654	463	71%	4,253	60%	9
NCSS (Northwest)	916	753	82%	8,464	81%	11
HC (Chittenden)	623	326	52%	2,539	43%	8
LCMH (Lamoille)	213	134	63%	1,335	34%	10
HCRS (Southeast)	921	499	54%	4,949	43%	10
NKHS (Northeast)	991	225	23%	2,579	28%	11
CMC (Orange)	662	564	85%	7,739	70%	14
RMHS (Rutland)	377	158	42%	1,574	36%	10
UCS (Bennington)	798	539	68%	5,736	68%	11
WCMH (Washington)	1,245	863	69%	11,566	56%	13
Pathways	198	-	-	-	-	-

TABLE 2B-5b Vermont Agency of Human Services Department of Mental Health ADULT MENTAL HEALTH OUTPATIENT SERVICES

MEDICATION AND MEDICAL SUPPORT AND CONSULTATION SERVICES

Designated Agencies Fiscal Year 2020

	Total Clients <u>Served</u>	Clients R Medicatior <u>Number</u>	-	Number of Medication <u>Services</u>	Services as Percentage of all Adult Outpt Non- Residential Services	Medication Services <u>Per Client</u>		
OVERALL	7,598	2,198	29%	10,804	10%	5		
Designated Agency								
CSAC (Addison)	654	325	50%	1,652	23%	5		
NCSS (Northwest)	916	135	15%	566	5%	4		
HC (Chittenden)	623	48	8%	94	2%	2		
LCMH (Lamoille)	213	52	24%	177	5%	3		
HCRS (Southeast)	921	45	5%	167	1%	4		
NKHS (Northeast)	991	789	80%	5,404	58%	7		
CMC (Orange)	662	144	22%	292	3%	2		
RMHS (Rutland)	377	17	5%	62	1%	4		
UCS (Bennington)	798	235	29%	869	10%	4		
WCMH (Washington)	1,245	341	27%	1,316	6%	4		
Pathways	198	67	34%	205	2%	3		

TABLE 2B-5c Vermont Agency of Human Services Department of Mental Health ADULT MENTAL HEALTH OUTPATIENT SERVICES

CLINICAL ASSESSMENT SERVICES

Designated Agencies Fiscal Year 2020

	Total Clients <u>Served</u>	Clients R Clinical As <u>Number</u>	-	Number of Clinical <u>Assessments</u>	Services as Percentage of all Adult Outpt Non- <u>Residential Services</u>	Clinical Assessment <u>Per Client</u>
OVERALL	7,598	3,538	47%	4,008	4%	1
Designated Age	ncy					
CSAC (Addison)	654	258	39%	264	4%	1
NCSS (Northwest)	916	509	56%	558	5%	1
HC (Chittenden)	623	158	25%	179	3%	1
LCMH (Lamoille)	213	85	40%	106	3%	1
HCRS (Southeast)	921	511	55%	529	5%	1
NKHS (Northeast)	991	320	32%	380	4%	1
CMC (Orange)	662	366	55%	425	4%	1
RMHS (Rutland)	377	180	48%	210	5%	1
UCS (Bennington)	798	403	51%	446	5%	1
WCMH (Washington)	1,245	686	55%	836	4%	1
Pathways	198	62	31%	75	1%	1

TABLE 2B-6 Vermont Agency of Human Services Department of Mental Health ADULT MENTAL HEALTH OUTPATIENT SERVICES

SERVICE PLANNING AND COORDINATION

Designated Agencies Fiscal Year 2020

	Total Clients <u>Served</u>	Clients R Planning <u>Number</u>	-	Number of Planning <u>Services</u>	Services as Percentage of all Adult Outpt Non- <u>Residential Services</u>	Planning & Services <u>Per Client</u>			
OVERALL	7,598	1,937	25%	10,188	10%	5			
Designated Agency									
CSAC (Addison)	654	59	9%	119	2%	2			
NCSS (Northwest)	916	138	15%	542	5%	4			
HC (Chittenden)	623	303	49%	1,334	23%	4			
LCMH (Lamoille)	213	88	41%	900	23%	10			
HCRS (Southeast)	921	324	35%	1,464	13%	5			
NKHS (Northeast)	991	101	10%	331	4%	3			
CMC (Orange)	662	235	35%	720	7%	3			
RMHS (Rutland)	377	95	25%	227	5%	2			
UCS (Bennington)	798	31	4%	77	1%	2			
WCMH (Washington)	1,245	388	31%	1,934	9%	5			
Pathways	198	175	88%	2540	20%	15			

TABLE 2B-7 Vermont Agency of Human Services Department of Mental Health ADULT MENTAL HEALTH OUTPATIENT SERVICES

COMMUNITY SUPPORTS

Designated Agencies Fiscal Year 2020

	Total Clients <u>Served</u>	Clients R Support <u>Number</u>	-	Number of Community <u>Support Services</u>	Services as Percentage of all Adult Outpt Non- Residential Services	Support Services <u>Per Client</u>
OVERALL	7,598	2,913	38%	28,682	27%	10
Designated Age	ncy					
CSAC (Addison)	654	68	10%	313	4%	5
NCSS (Northwest)	916	125	14%	334	3%	3
HC (Chittenden)	623	243	39%	1,707	29%	7
LCMH (Lamoille)	213	76	36%	1,224	31%	16
HCRS (Southeast)	921	450	49%	4,515	39%	10
NKHS (Northeast)	991	149	15%	646	7%	4
CMC (Orange)	662	461	70%	1,859	17%	4
RMHS (Rutland)	377	184	49%	2,298	53%	12
UCS (Bennington)	798	363	45%	1,352	16%	4
WCMH (Washington)	1,245	601	48%	4,721	23%	8
Pathways	198	193	97%	9713	77%	50

TABLE 2B-8 Vermont Agency of Human Services Department of Mental Health ADULT MENTAL HEALTH OUTPATIENT SERVICES

EMERGENCY/CRISIS ASSESSMENT, SUPPORT AND REFERRAL

Designated Agencies Fiscal Year 2020

	Total Clients <u>Served</u>	Clients R Emerg./Cris <u>Number</u>	-	Number of Emerg./Crisis <u>Services</u>	Services as Percentage of all Adult Outpt Non- <u>Residential Services</u>	Emerg./Crisis Services <u>Per Client</u>
OVERALL	7,598	137	2%	157	0%	1
Designated Ager	ncy					
CSAC (Addison)	654	1	0%	1	0%	1
NCSS (Northwest)	916	-	-	-	-	-
HC (Chittenden)	623	-	-	-	-	-
LCMH (Lamoille)	213	2	1%	7	0%	4
HCRS (Southeast)	921	-	-		-	-
NKHS (Northeast)	991	-	-		-	-
CMC (Orange)	662	-	-		-	-
RMHS (Rutland)	377	-	-		-	-
UCS (Bennington)	798	-	-	-	-	-
WCMH (Washington)	1,245	134	11%	149	1%	1
Pathways	198	-	-	-	-	-

2C: Community Rehabilitation and Treatment Programs

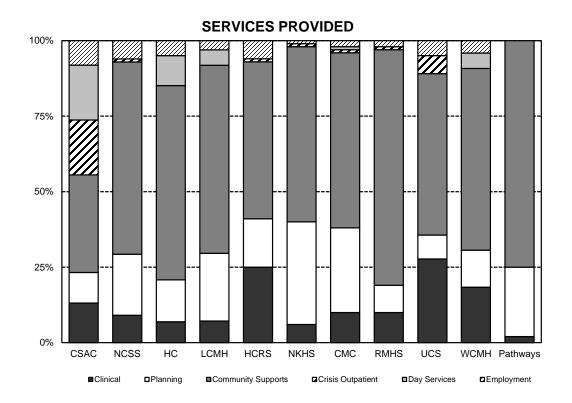


TABLE 2C-1 Vermont Agency of Human Services Department of Mental Health COMMUNITY REHABILITATION AND TREATMENT PROGRAMS

AGE AND GENDER OF CLIENTS SERVED

Designated Agencies Fiscal Year 2020

	Clients			Ag	ge		Ge	Gender		
	Served	<u>0 - 12</u>	<u>13 - 19</u>	<u>20 - 34</u>	<u>35 - 49</u>	<u>50 - 64</u>	<u>65 +</u>	Male	Female	
OVERALL	2,456	-	1%	17%	26%	39%	17%	52%	48%	
Designated Age	ency									
CSAC (Addison)	151	-	-	16%	19%	46%	20%	54%	46%	
NCSS (Northwest)	221	-	1%	13%	25%	40%	20%	45%	55%	
HC (Chittenden)	571	-	-	20%	30%	34%	16%	56%	44%	
LCMH (Lamoille)	122	-	3%	20%	25%	37%	14%	46%	54%	
HCRS (Southeast)	338	-	-	20%	28%	40%	12%	51%	49%	
NKHS (Northeast)	208	-	1%	21%	18%	42%	17%	56%	44%	
CMC (Orange)	81	-	-	10%	21%	46%	23%	42%	58%	
RMHS (Rutland)	219	-	1%	9%	24%	46%	21%	49%	51%	
UCS (Bennington)	138	-	1%	9%	33%	43%	14%	44%	56%	
WCMH (Washington)	350	-	1%	19%	24%	38%	19%	53%	47%	
Pathways	57	-	-	21%	40%	30%	9%	68%	32%	

TABLE 2C-2 Vermont Agency of Human Services Department of Mental Health COMMUNITY REHABILITATION AND TREATMENT PROGRAMS

RESPONSIBILITY FOR FEE OF CLIENTS SERVED

Designated Agencies Fiscal Year 2020

	_	Responsibility for Fee								
	Total			Other	State	Unknown/				
	Clients Served	Medicaid	Medicare	Insurance	Agency	<u>Uninsured</u>				
OVERALL	2,456	84%	55%	9%	9%	1%				
Designated Age	ency									
CSAC (Addison)	151	95%	56%	16%	1%	1%				
NCSS (Northwest)	221	32%	59%	7%	-	2%				
HC (Chittenden)	571	100%	64%	9%	2%	0%				
LCMH (Lamoille)	122	98%	53%	7%	-	1%				
HCRS (Southeast)	338	99%	62%	12%	7%	0%				
NKHS (Northeast)	208	100%	8%	8%	-	0%				
CMC (Orange)	81	23%	33%	12%	74%	1%				
RMHS (Rutland)	219	88%	75%	8%	0%	0%				
UCS (Bennington)	138	2%	59%	9%	92%	5%				
WCMH (Washington)	350	99%	62%	8%	-	0%				
Pathways	57	100%	-	-	-	-				

See notes 2, 3 and especially 6.

TABLE 2C-3 Vermont Agency of Human Services Department of Mental Health COMMUNITY REHABILITATION AND TREATMENT PROGRAMS

DIAGNOSIS OF CLIENTS SERVED Designated Agencies Fiscal Year 2020														
<u>ICD 10</u>	Total Clients Served	No Dx Data	Physiological Conditions	Psychoactive Substance	Schizophrenia Non- Mood Psych 2 Non-	Mood Disorders	Anxiety Other Nonpsy	Behavioral Syndromes	Disorders of Adult Personality and	Intellectual Disabilities	Pervasive Specific Dev	Beh Emotion Disorder/Chila	Unspecified Mental Disorder	<u>Reported</u> <u>N</u>
OVERALL	2,456	-	1%	33%	51%	43%	34%	1%	17%	1%	1%	4%	-	2,450
<u>Designated Age</u> CSAC (Addison)	ency 151	_	_	17%	46%	49%	27%	1%	8%	1%	2%	3%	1%	151
NCSS (Northwest)	221	1%	_	41%	36%	53%	29%	-	27%	_	1%	1%	-	219
HC (Chittenden)	571	_	2%	47%	55%	40%	33%	1%	11%	_	1%	6%	-	571
LCMH (Lamoille)	122	_	2%	29%	39%	58%	48%	2%	12%	2%	-	7%	-	122
HCRS (Southeast)	338	_	1%	31%	47%	50%	45%	1%	22%	2%	2%	2%	-	338
NKHS (Northeast)	208	_	3%	23%	60%	36%	34%	2%	18%	2%	2%	8%	-	208
CMC (Orange)	81	4%	1%	14%	54%	28%	27%	-	22%	_	1%	1%	1%	78
RMHS (Rutland)	219	_	1%	29%	58%	41%	28%	_	20%	_	2%	2%	1%	219
UCS (Bennington)	138	1%	3%	28%	49%	52%	56%	3%	23%	1%	1%	4%	_	137
WCMH (Washington)	350	_	_	31%	53%	39%	27%	_	14%	4%	1%	4%	-	350
Pathways	57	_	_	2%	60%	16%	16%	-	4%	_	_	4%	-	57

As clients may have as many as four diagnoses reported, diagnostic groups do not represent an unduplicated count of clients served.

TABLE 2C-4 Vermont Agency of Human Services Department of Mental Health COMMUNITY REHABILITATION AND TREATMENT PROGRAMS

LENGTH OF STAY OF CLIENTS SERVED

Designated Agencies Fiscal Year 2020

	Total		Current	Previous	3 - 5	6 - 10	11+	-
	Clients	No	Fiscal	Fiscal	Years	Years	Years	Reported
	<u>Served</u>	<u>Data</u>	Year	Year	<u>Earlier</u>	Earlier	<u>Earlier</u>	<u>N</u>
OVERALL	2,456	1%	4%	6%	14%	21%	53%	2,434
Designated Ager	ncy							
CSAC (Addison)	151	1%	7%	3%	13%	13%	63%	149
NCSS (Northwest)	221	-	6%	7%	15%	18%	54%	221
HC (Chittenden)	571	1%	2%	3%	6%	15%	74%	564
LCMH (Lamoille)	122	-	2%	8%	25%	62%	2%	122
HCRS (Southeast)	338	1%	3%	11%	24%	20%	41%	335
NKHS (Northeast)	208	-	3%	4%	13%	24%	55%	208
CMC (Orange)	81	10%	-	-	-	21%	78%	73
RMHS (Rutland)	219	1%	6%	10%	21%	17%	47%	217
UCS (Bennington)	138	-	7%	8%	14%	20%	51%	138
WCMH (Washington)	350	-	8%	8%	16%	17%	52%	350
Pathways	57	-	4%	5%	16%	74%	2%	57

TABLE 2C-5 Vermont Agency of Human Services Department of Mental Health COMMUNITY REHABILITATION AND TREATMENT PROGRAMS

CLINICAL INTERVENTIONS

Designated Agencies Fiscal Year 2020

	Total Clients <u>Served</u>		Clients Receiving Clinical Interventions <u>Number Percent</u>		Services as Percentage of all CRT Non- <u>Residential Services</u>	Clinical Interventions <u>Per Client</u>
OVERALL	2,843	2,399	84%	34,608	12%	14
Designated Ager	ncy					
CSAC (Addison)	176	139	79%	1,971	13%	14
NCSS (Northwest)	227	186	82%	2,741	9%	15
HC (Chittenden)	596	511	86%	3,270	7%	6
LCMH (Lamoille)	128	105	82%	1,925	7%	18
HCRS (Southeast)	386	353	91%	5,488	25%	16
NKHS (Northeast)	223	179	80%	1,573	6%	9
CMC (Orange)	158	146	92%	3,202	10%	22
RMHS (Rutland)	260	232	89%	2,348	10%	10
UCS (Bennington)	156	134	86%	3,128	28%	23
WCMH (Washington)	364	337	93%	8,805	18%	26
Pathways	169	77	46%	157	2%	2

TABLE 2C-5a Vermont Agency of Human Services Department of Mental Health COMMUNITY REHABILITATION AND TREATMENT PROGRAMS

INDIVIDUAL, FAMILY, AND GROUP THERAPY

Designated Agencies Fiscal Year 2020

	Total Clients <u>Served</u>	Clients Receiving Therapy <u>Number Percent</u>		Number of Therapy <u>Sessions</u>	Services as Percentage of all CRT Non- <u>Residential Services</u>	Therapy Sessions <u>Per Client</u>
OVERALL	2,843	982	35%	17,468	6%	18
Designated Age	ncy					
CSAC (Addison)	176	93	53%	1,052	7%	11
NCSS (Northwest)	227	173	76%	1,823	6%	11
HC (Chittenden)	596	30	5%	239	0%	8
LCMH (Lamoille)	128	55	43%	966	4%	18
HCRS (Southeast)	386	182	47%	2,790	13%	15
NKHS (Northeast)	223	41	18%	465	2%	11
CMC (Orange)	158	109	69%	2,886	9%	26
RMHS (Rutland)	260	46	18%	893	4%	19
UCS (Bennington)	156	92	59%	1,942	17%	21
WCMH (Washington)	364	161	44%	4,412	9%	27
Pathways	169	-	-	-	-	-

TABLE 2C-5b Vermont Agency of Human Services Department of Mental Health COMMUNITY REHABILITATION AND TREATMENT PROGRAMS

MEDICATION AND MEDICAL SUPPORT AND CONSULTATION SERVICES

Designated Agencies Fiscal Year 2020

	Total Clients <u>Served</u>	Clients R Medicatior <u>Number</u>	-	Number of Medication <u>Services</u>	Services as Percentage of all CRT Non- <u>Residential Services</u>	Medication Services <u>Per Client</u>
OVERALL	2,843	2,156	76%	16,360	6%	8
Designated Ager	ncy					
CSAC (Addison)	176	131	74%	893	6%	7
NCSS (Northwest)	227	162	71%	851	3%	5
HC (Chittenden)	596	457	77%	2,854	6%	6
LCMH (Lamoille)	128	91	71%	950	4%	10
HCRS (Southeast)	386	338	88%	2,595	12%	8
NKHS (Northeast)	223	168	75%	1,069	4%	6
CMC (Orange)	158	125	79%	257	1%	2
RMHS (Rutland)	260	215	83%	1,408	6%	7
UCS (Bennington)	156	116	74%	1,166	10%	10
WCMH (Washington)	364	304	84%	4,205	8%	14
Pathways	169	49	29%	112	1%	2

TABLE 2C-5c Vermont Agency of Human Services Department of Mental Health COMMUNITY REHABILITATION AND TREATMENT PROGRAMS

CLINICAL ASSESSMENT SERVICES

Designated Agencies Fiscal Year 2020

	Total Clients <u>Served</u>		Clients Receiving Clinical Assessment <u>Number Percent</u>		Services as Percentage of all CRT Non- <u>Residential Services</u>	Clinical Assessment <u>Per Client</u>
OVERALL	2,843	714	25%	780	0%	1
Designated Ager	ncy					
CSAC (Addison)	176	24	14%	26	0%	1
NCSS (Northwest)	227	66	29%	67	0%	1
HC (Chittenden)	596	169	28%	177	0%	1
LCMH (Lamoille)	128	9	7%	9	0%	1
HCRS (Southeast)	386	101	26%	103	0%	1
NKHS (Northeast)	223	35	16%	39	0%	1
CMC (Orange)	158	57	36%	59	0%	1
RMHS (Rutland)	260	39	15%	47	0%	1
UCS (Bennington)	156	20	13%	20	0%	1
WCMH (Washington)	364	156	43%	188	0%	1
Pathways	169	38	22%	45	1%	1

TABLE 2C-6 Vermont Agency of Human Services Department of Mental Health COMMUNITY REHABILITATION AND TREATMENT PROGRAMS

DAY SERVICES

Designated Agencies

Fiscal Year 2020

	Total Clients <u>Served</u>	Clients R Day Se <u>Number</u>	-	Number of Day <u>Services</u>	Services as Percentage of all CRT Non- <u>Residential Services</u>	Day Services <u>Per Client</u>
OVERALL	2,843	321	11%	11,447	4%	36
Designated Age	ncy					
CSAC (Addison)	176	43	24%	2,814	18%	65
NCSS (Northwest)	227	-	-	-	-	-
HC (Chittenden)	596	116	19%	4,733	10%	41
LCMH (Lamoille)	128	38	30%	1,384	5%	36
HCRS (Southeast)	386	16	4%	60	0%	4
NKHS (Northeast)	223	-	-	-	-	-
CMC (Orange)	158	22	14%	214	1%	10
RMHS (Rutland)	260	-	-	-	-	-
UCS (Bennington)	156	-	-	-	-	-
WCMH (Washington)	364	86	24%	2,242	5%	26
Pathways	169	-	-	-	-	-

TABLE 2C-7 Vermont Agency of Human Services Department of Mental Health COMMUNITY REHABILITATION AND TREATMENT PROGRAMS

SERVICE PLANNING AND COORDINATION

Designated Agencies Fiscal Year 2020

	Total Clients <u>Served</u>		Clients Receiving Planning Services <u>Number Percent</u>		Services as Percentage of all CRT Non- <u>Residential Services</u>	Planning Services <u>Per Client</u>
OVERALL	2,843	2,426	85%	51,387	18%	21
Designated Ager	<u>ncy</u>					
CSAC (Addison)	176	134	76%	1,546	10%	12
NCSS (Northwest)	227	213	94%	5,878	20%	28
HC (Chittenden)	596	488	82%	6,684	14%	14
LCMH (Lamoille)	128	124	97%	5,804	22%	47
HCRS (Southeast)	386	335	87%	3,603	16%	11
NKHS (Northeast)	223	219	98%	8,192	34%	37
CMC (Orange)	158	155	98%	9,041	28%	58
RMHS (Rutland)	260	214	82%	2,113	9%	10
UCS (Bennington)	156	114	73%	936	8%	8
WCMH (Washington)	364	312	86%	5,879	12%	19
Pathways	169	118	70%	1,711	23%	14

TABLE 2C-8 Vermont Agency of Human Services Department of Mental Health COMMUNITY REHABILITATION AND TREATMENT PROGRAMS

COMMUNITY SUPPORTS

Designated Agencies Fiscal Year 2020

	Total Clients <u>Served</u>	Clients R Support <u>Number</u>	-	Number of Community <u>Support Services</u>	Services as Percentage of all CRT Non- <u>Residential Services</u>	Support Services <u>Per Client</u>
OVERALL	2,843	2,647	93%	173,914	60%	66
Designated Age	ncy					
CSAC (Addison)	176	143	81%	4,925	32%	34
NCSS (Northwest)	227	221	97%	18,400	63%	83
HC (Chittenden)	596	545	91%	31,324	65%	57
LCMH (Lamoille)	128	120	94%	16,088	61%	134
HCRS (Southeast)	386	358	93%	11,448	52%	32
NKHS (Northeast)	223	217	97%	14,015	58%	65
CMC (Orange)	158	154	97%	18,444	58%	120
RMHS (Rutland)	260	239	92%	17,995	78%	75
UCS (Bennington)	156	142	91%	6,051	54%	43
WCMH (Washington)	364	343	94%	29,523	59%	86
Pathways	169	165	98%	5,701	75%	35

TABLE 2C-9 Vermont Agency of Human Services Department of Mental Health COMMUNITY REHABILITATION AND TREATMENT PROGRAMS

EMPLOYMENT SERVICES

Designated Agencies Fiscal Year 2020

	Total Clients <u>Served</u>	Clients R Employmer <u>Number</u>	-	Number of Employment <u>Services</u>	Services as Percentage of all CRT Non- <u>Residential Services</u>	Employment Services <u>Per Client</u>
OVERALL	2,843	610	21%	11,391	4%	19
Designated Ager	<u>ncy</u>					
CSAC (Addison)	176	56	32%	1,293	8%	23
NCSS (Northwest)	227	40	18%	1,731	6%	43
HC (Chittenden)	596	157	26%	2,363	5%	15
LCMH (Lamoille)	128	53	41%	873	3%	16
HCRS (Southeast)	386	66	17%	1,341	6%	20
NKHS (Northeast)	223	39	17%	257	1%	7
CMC (Orange)	158	41	26%	643	2%	16
RMHS (Rutland)	260	42	16%	380	2%	9
UCS (Bennington)	156	30	19%	555	5%	18
WCMH (Washington)	364	86	24%	1,955	4%	23
Pathways	169	-	-	-	-	-

TABLE 2C-10a Vermont Agency of Human Services Department of Mental Health COMMUNITY REHABILITATION AND TREATMENT PROGRAMS

EMERGENCY/CRISIS ASSESSMENT, SUPPORT AND REFERRAL

Designated Agencies Fiscal Year 2020

	Total Clients <u>Served</u>	Clients R Emerg./Cris <u>Number</u>	-	Number of Emerg./Crisis <u>Services</u>	Services as Percentage of all CRT Non- <u>Residential Services</u>	Emerg./Crisis Services <u>Per Client</u>
OVERALL	2,843	551	19%	5,075	2%	9
Designated Ager	ncy					
CSAC (Addison)	176	138	78%	2,710	18%	20
NCSS (Northwest)	227	69	30%	435	1%	6
HC (Chittenden)	596	2	0%	2	0%	1
LCMH (Lamoille)	128	29	23%	93	0%	3
HCRS (Southeast)	386	48	12%	213	1%	4
NKHS (Northeast)	223	50	22%	231	1%	5
CMC (Orange)	158	36	23%	217	1%	6
RMHS (Rutland)	260	58	22%	335	1%	6
UCS (Bennington)	156	49	31%	628	6%	13
WCMH (Washington)	364	72	20%	211	0%	3
Pathways	169	-	-	-	-	-

TABLE 2C-10b Vermont Agency of Human Services Department of Mental Health COMMUNITY REHABILITATION AND TREATMENT PROGRAMS

EMERGENCY/CRISIS BEDS

Designated Agencies Fiscal Year 2020

	Total Clients <u>Served</u>	Clients R Emergency/Crisi <u>Number</u>	-	Days of Emergency/Crisis <u>Bed Services</u>	Emergency/Crisis <u>Bed Days</u> <u>Per Client</u>
OVERALL	2,843	208	7%	4,321	21
<u>Designated Agency</u> CSAC (Addison)	176	9	0	160	0
NCSS (Northwest)	227	31	14%	356	11
HC (Chittenden)	596	30	5%	201	7
LCMH (Lamoille)	128	8	6%	484	60
HCRS (Southeast)	386	33	9%	1,246	38
NKHS (Northeast)	223	-	-	-	-
CMC (Orange)	158	-	-	-	-
RMHS (Rutland)	260	19	7%	270	14
UCS (Bennington)	156	31	20%	611	20
WCMH (Washington)	364	47	13%	993	21
Pathways	169	-	-	-	-

TABLE 2C-11 Vermont Agency of Human Services Department of Mental Health COMMUNITY REHABILITATION AND TREATMENT PROGRAMS

HOUSING AND HOME SUPPORTS

Designated Agencies Fiscal Year 2020

	Total Clients <u>Served</u>	Clients R Housing & Ho <u>Number</u>	-	Days of Housing & Home <u>Support Services</u>	Housing & Home Support Days <u>Per Client</u>
OVERALL	2,843	238	8%	56,181	236
Designated Agency					
CSAC (Addison)	176	20	11%	3,636	182
NCSS (Northwest)	227	18	8%	5,249	292
HC (Chittenden)	596	85	14%	17,591	207
LCMH (Lamoille)	128	26	20%	7,804	300
HCRS (Southeast)	386	23	6%	450	20
NKHS (Northeast)	223	-	-	-	-
CMC (Orange)	158	9	6%	1,101	122
RMHS (Rutland)	260	5	2%	7,776	1,555
UCS (Bennington)	156	8	5%	2,269	284
WCMH (Washington)	364	44	12%	10,305	234
Pathways	169	-	-	-	-

2E: Emergency Service Programs

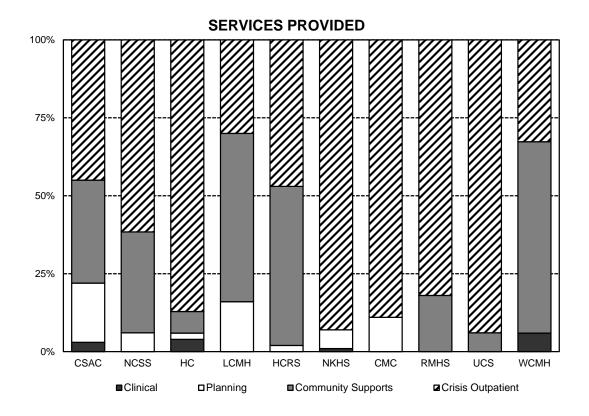


TABLE 2E-1 Vermont Agency of Human Services Department of Mental Health EMERGENCY SERVICES

CLINICAL INTERVENTIONS

Designated Agencies Fiscal Year 2020

	Total Clients <u>Served</u>	Clients R Clinical Int <u>Number</u>	-	Number of Clinical Interventions	Services as Percentage of all Emergency Non-Residential Services	Clinical Interventions <u>Per Client</u>
OVERALL	8,368	319	4%	853	2%	3
Designated Ager	ncy					
CSAC (Addison)	352	15	4%	45	3%	3
NCSS (Northwest)	1,006	4	0%	4	0%	1
HC (Chittenden)	2,874	263	9%	695	4%	3
LCMH (Lamoille)	327	-	-	-	-	-
HCRS (Southeast)	1,467	6	0%	6	0%	1
NKHS (Northeast)	430	6	1%	6	1%	1
CMC (Orange)	299	0	0%	0	0%	
RMHS (Rutland)	577	-	-	-	-	-
UCS (Bennington)	490	2	0%	3	0%	1
WCMH (Washington)	546	23	4%	94	6%	4

TABLE 2E-2 Vermont Agency of Human Services Department of Mental Health EMERGENCY SERVICES

SERVICE PLANNING AND COORDINATION

Designated Agencies Fiscal Year 2020

	Total	Clients R	eceiving	Number of	Services as Percentage	Planning &
	Clients	Planning & Coord	dination Services	Planning & Coordination	of all Emergency	Coordination
	<u>Served</u>	Number	Percent	<u>Services</u>	Non-Residential Services	Services Per Client
OVERALL	8,368	518	6%	1,442	4%	3
Designated Age	ncy					
CSAC (Addison)	352	116	33%	340	19%	3
NCSS (Northwest)	1,006	75	7%	324	6%	4
HC (Chittenden)	2,874	63	2%	350	2%	6
LCMH (Lamoille)	327	122	37%	196	16%	2
HCRS (Southeast)	1,467	41	3%	51	2%	1
NKHS (Northeast)	430	32	7%	68	6%	2
CMC (Orange)	299	57	19%	101	11%	2
RMHS (Rutland)	577	5	1%	5	0%	1
UCS (Bennington)	490	5	1%	5	0%	1
WCMH (Washington)	546	2	0%	2	0%	1

TABLE 2E-3 Vermont Agency of Human Services Department of Mental Health EMERGENCY SERVICES

COMMUNITY SUPPORTS

Designated Agencies Fiscal Year 2020

	Total	Clients R	eceiving	Number of	Services as Percentage	Community
	Clients	Community Su	pport Services	Community	of all Emergency	Support Services
	Served	Number	Percent	Support Services	Non-Residential Services	Per Client
OVERALL	8,368	1,849	22%	7,392	19%	4
Designated Ager	ncy					
CSAC (Addison)	352	86	24%	583	33%	7
NCSS (Northwest)	1,006	124	12%	1,611	32%	13
HC (Chittenden)	2,874	76	3%	1,377	7%	18
LCMH (Lamoille)	327	192	59%	684	54%	4
HCRS (Southeast)	1,467	963	66%	1,569	51%	2
NKHS (Northeast)	430	1	0%	2	0%	2
CMC (Orange)	299	1	0%	1	0%	1
RMHS (Rutland)	577	81	14%	457	18%	6
UCS (Bennington)	490	38	8%	77	6%	2
WCMH (Washington)	546	287	53%	1,031	62%	4

TABLE 2E-4a Vermont Agency of Human Services Department of Mental Health EMERGENCY SERVICES

EMERGENCY/CRISIS ASSESSMENT, SUPPORT AND REFERRAL

Designated Agencies Fiscal Year 2020

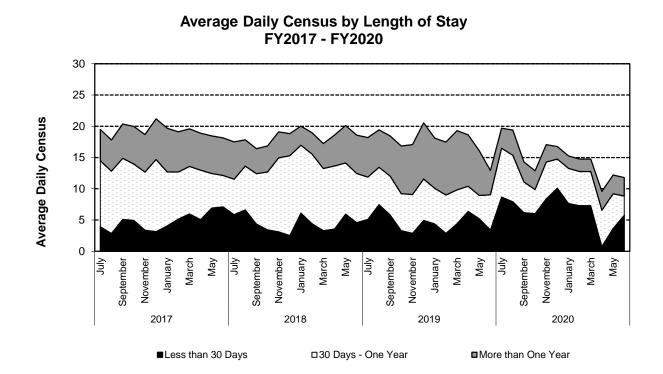
	Total	Clients R	eceiving	Number of	Services as Percentage	Emergency/
	Clients	Emergency/C	risis Services	Emergency/Crisis	of all Emergency	Crisis Services
	<u>Served</u>	Number	Percent	<u>Services</u>	Non-Residential Services	Per Client
OVERALL	8,368	7,230	86%	28,547	75%	4
Designated Ager	ncy					
CSAC (Addison)	352	284	81%	799	45%	3
NCSS (Northwest)	1,006	961	96%	3,067	61%	3
HC (Chittenden)	2,874	2,787	97%	17,182	88%	6
LCMH (Lamoille)	327	214	65%	376	30%	2
HCRS (Southeast)	1,467	887	60%	1,422	47%	2
NKHS (Northeast)	430	402	93%	1,072	93%	3
CMC (Orange)	299	286	96%	801	89%	3
RMHS (Rutland)	577	567	98%	2,109	82%	4
UCS (Bennington)	490	470	96%	1,172	93%	2
WCMH (Washington)	546	372	68%	547	33%	1

TABLE 2E-4b Vermont Agency of Human Services Department of Mental Health EMERGENCY SERVICES

EMERGENCY/CRISIS BEDS

Designated Agencies Fiscal Year 2020

	Total Clients	Clients R /Emergency		Days of Emergency/Crisis	Emergency/Crisis <u>Beds</u>
	<u>Served</u>	Number	Percent	<u>Beds</u>	Per Client
OVERALL	8,368	105	1%	1,425	14
Designated Agency					
CSAC (Addison)	352	21	6%	130	6
NCSS (Northwest)	1,006	-	-	-	-
HC (Chittenden)	2,874	30	1%	199	7
LCMH (Lamoille)	327	2	1%	14	7
HCRS (Southeast)	1,467	-	-	-	-
NKHS (Northeast)	430	17	4%	458	27
CMC (Orange)	299	15	5%	491	33
RMHS (Rutland)	577	-	-	-	-
UCS (Bennington)	490	-	-	-	-
WCMH (Washington)	546	20	4%	133	7



Part 3: Vermont Psychiatric Care Hospital

TABLE 3-1-A Vermont Agency of Human Services Department of Mental Health

VERMONT PSYCHIATRIC CARE HOSPITAL

AVERAGE DAILY CENSUS

Overall and For Length of Stay Categories

July 2017 through June 2020

	Days Since Admission						
-	Overall	<30	30-89	90-365	366+		
2017 July	25	6	7	6	6		
August	25	7	7	7	4		
September	25	4	9	8	4		
October	25	3	8	9	4		
November	25	3	6	12	4		
December	24	3	5	13	4		
2018 January	24	6	4	11	3		
February	24	4	6	11	3		
March	25	3	8	10	4		
April	24	4	5	10	5		
May	25	6	5	8	6		
June	24	5	6	8	6		
	05	-	_	_	0		
2018 July	25	5	7	7	6		
August	24	7	4	6	6		
September	23	6	5	6	6		
October	24	3	7	6	8		
November	22	3	5	6	8		
December	22	5	2	7	9		
2019 January	23	4	5	6	8		
February	23	3	6	6	8		
March	23	4	4	5	9		
April	24	6	6	4	8		
May	22	5	6	4	7		
June	18	3	5	6	4		

TABLE 3-2 Vermont Agency of Human Services Department of Mental Health

VERMONT PSYCHIATRIC CARE HOSPITAL MONTHLY UTILIZATION

Fiscal Year 2020

<u>Month</u>	x <u>Admissions</u>	x <u>Discharges</u>	Total <u>Patient Days</u>	Average <u>Daily Census</u>
OVERALL	92	100	7,102	19.5
<u>Month</u>				
July	11	11	660	21.3
August	8	7	696	22.5
September	8	9	601	20.0
October	7	7	611	19.7
November	12	10	632	21.1
December	9	7	725	23.4
January	10	12	742	23.9
February	6	6	647	23.1
March	3	11	618	19.9
April	1	4	379	12.6
Мау	7	5	410	13.2
June	10	11	381	12.7

See note 19.

TABLE 3-3 Vermont Agency of Human Services Department of Mental Health

VERMONT PSYCHIATRIC CARE HOSPITAL CATCHMENT AREA AND UTILIZATION

Fiscal Year 2020

	Admissions	Discharges	Total <u>Patient Days</u>	Average Daily Census	Percent of all <u>Patient Days</u>
OVERALL	92	100	7,102	19.5	100%
Catchment Area					
CSAC (Addison)	2	2	186	0.5	3%
NCSS (Northwest)	9	10	469	1.3	7%
HC (Chittenden)	36	33	1,861	5.1	26%
LCC (Lamoille)	1	1	4	0.0	0%
HCRS (Southeast)	10	15	1,509	4.1	21%
NKHS (Northeast)	8	5	342	0.9	5%
CMC (Orange)	3	3	175	0.5	2%
RMHS (Rutland)	1	4	379	1.0	5%
UCS (Bennington)	3	2	122	0.3	2%
WCMH (Washington)	19	25	2,055	5.6	29%

See notes 2 and 19.

TABLE 3-4 Vermont Agency of Human Services Department of Mental Health

VERMONT PSYCHIATRIC CARE HOSPITAL AGE AND UTILIZATION

Fiscal Year 2020

	Admissions	Discharges	Total <u>Patient Days</u>	Average Daily Census	Percent of all <u>Patient Days</u>
OVERALL	92	100	7,102	19.5	100%
Age					
13 - 19	-	-	-	-	-
20 - 34	41	40	2,605	7.1	37%
35 - 49	33	39	3,201	8.8	45%
50 - 64	16	19	1,198	3.3	17%
65+	2	2	98	0.3	1%

See notes 4 and 19.

TABLE 3-5 Vermont Agency of Human Services Department of Mental Health

VERMONT PSYCHIATRIC CARE HOSPITAL GENDER AND UTILIZATION

Fiscal Year 2020

	Admissions	<u>Discharges</u>	Total <u>Patient Days</u>	Average <u>Daily Census</u>	Percent of all <u>Patient Days</u>
OVERALL	92	100	7,102	19.5	100%
Gender					
Male	61	69	4,870	13.3	69%
Female	31	31	2,232	6.1	31%
Other/Unknown	-	-	-	-	-

See note 19.

TABLE 3-6 Vermont Agency of Human Services Department of Mental Health

VERMONT PSYCHIATRIC CARE HOSPITAL DIAGNOSIS AND UTILIZATION

Fiscal Year 2020

<u>ICD 10</u>	Admissions		<u>Discharges</u>		Total <u>Patient Days</u>	Average Daily Census	Percent of all Patient Days
OVERALL	92		100		7,102	19.5	100%
<u>Diagnosis</u>	Number	Percent	<u>Number</u>	Percent			
Physiological Conditions	-	-	-	-	_	-	-
Psychoactive Substance Use	48	52%	50	50%	2,934	8.0	41%
Schizophrenia Other Non-Mood Psychotic Disorders	61	66%	69	69%	5,865	16.1	83%
Mood [Affective] Disorders	33	36%	33	33%	1,812	5.0	26%
Anxiety and Other Nonpsychotic Mental Disorders	29	32%	29	29%	2,141	5.9	30%
Behavioral Syndromes	2	2%	3	3%	259	0.7	4%
Disorders of Adult Personality and Behavior	4	4%	3	3%	483	1.3	7%
Intellectual Disabilities	3	3%	3	3%	301	0.8	4%
Pervasive and Specific Developmental Disorders	-	-	-	-	-	-	-
Behavioral Emotional Disorders/Child Adolescence	-	-	-	-	-	-	-
Unspecified Mental Disorder	-	-	-	-	-	-	-
Deferred	-	-	-	-	-	-	-

As clients may have many diagnoses reported, diagnostic groups do not represent an unduplicated count of clients served.

See notes 7 and 19.

TABLE 3-7 Vermont Agency of Human Services Department of Mental Health

VERMONT PSYCHIATRIC CARE HOSPITAL LEGAL STATUS ON ADMISSION AND UTILIZATION

Fiscal Year 2020

OVERALL	<u>Admissions</u> 92	<u>Discharges</u> 100	Total <u>Patient Days</u> 7,102	Average <u>Daily Census</u> 19.5	Percent of all <u>Patient Days</u> 100%
Legal Status on Admission	<u>n</u>				
Voluntary	-	-	-	-	-
Emergency	73	76	4,591	12.6	65%
Forensic	16	19	1,942	5.3	27%
Other	3	5	569	1.6	8%

See notes 19 and 20.

TABLE 3-8 Vermont Agency of Human Services Department of Mental Health

VERMONT PSYCHIATRIC CARE HOSPITAL TYPE OF ADMISSION AND UTILIZATION

Fiscal Year 2020

	Admissions	Discharges	Total <u>Patient Days</u>	Average Daily Census	Percent of all <u>Patient Days</u>
OVERALL	92	100	7,102	19.5	100%
Type of Admission					
First Admission	61	66	4,253	11.7	60%
Readmission	31	34	2,849	7.8	40%

See notes 19 and 21.

TABLE 3-9 Vermont Agency of Human Services Department of Mental Health

VERMONT PSYCHIATRIC CARE HOSPITAL CATCHMENT AREA AND LEGAL STATUS OF PATIENTS ADMITTED

Fiscal Year 2020

	_	Legal Status					
	Admissions	<u>Voluntary</u>	Emergency	<u>Forensic</u>	<u>Other</u>		
OVERALL	92	-	79%	17%	3%		
Catchment Area							
CSAC (Addison)	2	-	100%	-	-		
NCSS (Northwest)	9	-	78%	22%	-		
HC (Chittenden)	36	-	81%	17%	3%		
LCC (Lamoille)	1	-	100%	-	-		
HCRS (Southeast)	10	-	80%	20%	-		
NKHS (Northeast)	8	-	75%	25%	-		
CMC (Orange)	3	-	100%	-	-		
RMHS (Rutland)	1	-	100%	-	-		
UCS (Bennington)	3	-	67%	33%	-		
WCMH (Washington)	19	-	74%	16%	11%		
Unknown	-	-	-	-	-		

See notes 2, 19 and 20.

TABLE 3-10 Vermont Agency of Human Services Department of Mental Health

VERMONT PSYCHIATRIC CARE HOSPITAL AGE AND LEGAL STATUS OF PATIENTS ADMITTED

Fiscal Year 2020

	_	Legal Status					
	Admissions	<u>Voluntary</u>	Emergency	<u>Forensic</u>	<u>Other</u>		
OVERALL	92	-	79%	17%	3%		
Age							
13 - 19	-	-	-	-	-		
20 - 34	41	-	85%	12%	2%		
35 - 49	33	-	79%	18%	3%		
50 - 64	16	-	63%	31%	6%		
65+	2	-	100%	-	-		

See notes 4, 19, and 20.

TABLE 3-11 Vermont Agency of Human Services Department of Mental Health

VERMONT PSYCHIATRIC CARE HOSPITAL GENDER AND LEGAL STATUS OF PATIENTS ADMITTED

Fiscal Year 2020

	_	Legal Status					
	Admissions	<u>Voluntary</u>	Emergency	Forensic	<u>Other</u>		
OVERALL	92	-	79%	17%	3%		
Gender							
Male	61	-	79%	18%	3%		
Female	31	-	81%	16%	3%		
Other/Unknown	-	-	-	-	-		

See notes 19 and 20.

TABLE 3-12 Vermont Agency of Human Services Department of Mental Health

VERMONT PSYCHIATRIC CARE HOSPITAL DIAGNOSIS AND LEGAL STATUS OF PATIENTS ADMITTED

Fiscal Year 2020

	_	Legal Status				
	Admissions	<u>Voluntary</u>	Emergency	<u>Forensic</u>	<u>Other</u>	
<u>ICD 10</u> OVERALL	92	-	79%	17%	3%	
<u>Diagnosis</u>						
Physiological Conditions	-	-	-	-	-	
Psychoactive Substance Use	48	-	49%	63%	67%	
Schizophrenia Other Non-Mood Psychotic Disorders	61	-	62%	81%	100%	
Mood [Affective] Disorders	33	-	38%	31%	-	
Anxiety and Other Nonpsychotic Mental Disorders	29	-	33%	31%	-	
Behavioral Syndromes	2	-	3%	-	-	
Disorders of Adult Personality and Behavior	4	-	5%	-	-	
Intellectual Disabilities	3	-	3%	6%	-	
Pervasive and Specific Developmental Disorders	-	-	-	-	-	
Behavioral Emotional Disorders/Child Adolescence	-	-	-	-	-	
Unspecified Mental Disorder	-	-	-	-	-	
Deferred	-	-	-	-	-	

As clients may have many diagnoses reported, diagnostic groups do not represent an unduplicated count of clients served.

See notes 7, 19 and 20.

TABLE 3-13 Vermont Agency of Human Services Department of Mental Health

VERMONT PSYCHIATRIC CARE HOSPITAL TYPE OF ADMISSION AND LEGAL STATUS OF PATIENTS ADMITTED

Fiscal Year 2020

	_	Legal Status						
	Admissions	Voluntary	Emergency	<u>Forensic</u>	<u>Other</u>			
OVERALL	92	-	79%	17%	3%			
Type of Admission								
First Admission	61	-	75%	23%	2%			
Readmission	31	-	87%	6%	6%			

See notes 19, 20 and 21.

TABLE 3-14 Vermont Agency of Human Services Department of Mental Health

VERMONT PSYCHIATRIC CARE HOSPITAL CATCHMENT AREA AND DISCHARGE RATE OF PATIENTS ADMITTED

Fiscal Year 2020

	_	Percent Discharged Within					
	Admissions	<u>1 Week</u>	<u>2 Weeks</u>	<u>1 Month</u>	3 Months		
OVERALL	92	4%	15%	39%	79%		
Catchment Area							
CSAC (Addison)	2	-	-	-	50%		
NCSS (Northwest)	9	22%	22%	44%	78%		
HC (Chittenden)	36	3%	14%	50%	78%		
LCC (Lamoille)	1	100%	100%	100%	100%		
HCRS (Southeast)	10	-	20%	20%	100%		
NKHS (Northeast)	8	-	25%	38%	88%		
CMC (Orange)	3	-	-	33%	67%		
RMHS (Rutland)	1	-	-	-	-		
UCS (Bennington)	3	-	-	33%	100%		
WCMH (Washington)	19	-	11%	32%	74%		
Unknown	-	-	-	-	-		

See notes 2, 19 and 22.

TABLE 3-15 Vermont Agency of Human Services Department of Mental Health

VERMONT PSYCHIATRIC CARE HOSPITAL AGE AND DISCHARGE RATE OF PATIENTS ADMITTED

Fiscal Year 2020

		Percent Discharged Within				
	Admissions	<u>1 Week</u>	<u>2 Weeks</u>	<u>1 Month</u>	<u>3 Months</u>	
OVERALL	92	4%	15%	39%	79%	
Age						
13 - 19	-	-	-	-	-	
20 - 34	41	5%	17%	46%	83%	
35 - 49	33	6%	12%	33%	76%	
50 - 64	16	-	19%	31%	75%	
65+	2	-	-	50%	100%	

See notes 2, 19 and 22.

TABLE 3-16 Vermont Agency of Human Services Department of Mental Health

VERMONT PSYCHIATRIC CARE HOSPITAL GENDER AND DISCHARGE RATE OF PATIENTS ADMITTED

Fiscal Year 2020

		Percent Discharged Within					
	Admissions	<u>1 Week</u>	<u>2 Weeks</u>	<u>1 Month</u>	<u>3 Months</u>		
OVERALL	92	4%	15%	39%	79%		
Gender							
Male	61	-	10%	38%	80%		
Female	31	13%	26%	42%	77%		
Other/Unknown	-	-	-	-	-		

See notes 19 and 22.

TABLE 3-17 Vermont Agency of Human Services Department of Mental Health

VERMONT PSYCHIATRIC CARE HOSPITAL DIAGNOSIS AND DISCHARGE RATE OF PATIENTS ADMITTED

Fiscal Year 2020

	_	Percent Discharged Within					
	Admissions	<u>1 Week</u>	<u>2 Weeks</u>	<u>1 Month</u>	<u>3 Months</u>		
ICD 10 OVERALL	92	4%	15%	39%	79%		
<u>Diagnosis</u>							
Physiological Conditions	-	-	-	-	-		
Psychoactive Substance Use	48	-	15%	40%	81%		
Schizophrenia Other Non-Mood Psychotic Disorders	61	3%	13%	34%	74%		
Mood [Affective] Disorders	33	3%	12%	42%	82%		
Anxiety and Other Nonpsychotic Mental Disorders	29	7%	14%	34%	79%		
Behavioral Syndromes	2	-	-	50%	50%		
Disorders of Adult Personality and Behavior	4	-	-	-	50%		
Intellectual Disabilities	3	33%	33%	67%	67%		
Pervasive and Specific Developmental Disorders	-	-	-	-	-		
Behavioral Emotional Disorders/Child Adolescence	-	-	-	-	-		
Unspecified Mental Disorder	-	-	-	-	-		
Deferred	-	-	-	-	-		

As clients may have many diagnoses reported, diagnostic groups do not represent an unduplicated count of clients served.

See notes 7, 19 and 22.

TABLE 3-18 Vermont Agency of Human Services Department of Mental Health

VERMONT PSYCHIATRIC CARE HOSPITAL LEGAL STATUS AND DISCHARGE RATE OF PATIENTS ADMITTED

Fiscal Year 2020

		Percent Discharged Within				
	Admissions	<u>1 Week</u>	2 Weeks	<u>1 Month</u>	<u>3 Months</u>	
OVERALL	92	4%	15%	39%	79%	
Legal Status						
Voluntary	-	-	-	-	-	
Emergency	73	5%	15%	42%	82%	
Forensic	16	-	6%	19%	69%	
Other	3	-	67%	67%	67%	

See notes 19, 20 and 22.

TABLE 3-19 Vermont Agency of Human Services Department of Mental Health

VERMONT PSYCHIATRIC CARE HOSPITAL TYPE OF ADMISSION AND DISCHARGE RATE OF PATIENTS ADMITTED

Fiscal Year 2020

	_	Percent Discharged Within								
	Admissions	<u>1 Week</u>	<u>2 Weeks</u>	<u>1 Month</u>	<u>3 Months</u>					
OVERALL	92	4%	15%	39%	79%					
Type of Admission										
First Admisssion	61	7%	21%	46%	84%					
Readmission	31	-	3%	26%	71%					

See notes 19, 21 and 22.

TABLE 3-20 Vermont Agency of Human Services Department of Mental Health

VERMONT PSYCHIATRIC CARE HOSPITAL CATCHMENT AREA AND LENGTH OF STAY OF PATIENTS IN RESIDENCE AT END OF YEAR

	Fiscal Year 2020									
	Patients at end of Year	Median Length of Stay	Mean Length of Stay							
OVERALL	13	29 days	4 months							
Catchment Area										
CSAC (Addison)	1	4 days	4 days							
NCSS (Northwest)	0	-	-							
HC (Chittenden)	6	26 days	7 months							
LCC (Lamoille)	0	-	-							
HCRS (Southeast)	0	-	-							
NKHS (Northeast)	3	8 days	1 month							
CMC (Orange)	0	-	-							
RMHS (Rutland)	1	8 months	8 months							
UCS (Bennington)	1	1 month	1 month							
WCMH (Washington)	1	1 month	1 month							

Fiscal Vear 2020

See notes 2 and 23.

TABLE 3-21 Vermont Agency of Human Services Department of Mental Health

VERMONT PSYCHIATRIC CARE HOSPITAL AGE AND LENGTH OF STAY OF PATIENTS IN RESIDENCE AT END OF YEAR

Fiscal Year 2020

	Patients at end of Year	Median Length of Stay	Mean Length of Stay
OVERALL	13	29 days	4 months
Age			
13 - 19	-	-	-
20 - 34	5	29 days	2 months
35 - 49	6	2 months	7 months
50 - 64	2	4 days	4 days
65+	-	-	-

See notes 4 and 23.

TABLE 3-22 Vermont Agency of Human Services Department of Mental Health

VERMONT PSYCHIATRIC CARE HOSPITAL GENDER AND LENGTH OF STAY OF PATIENTS IN RESIDENCE AT END OF YEAR

Fiscal Year 2020

	Patients at end of Year	Median Length of Stay	Mean Length of Stay
OVERALL	13	29 days	4 months
<u>Gender</u>			
Male	8	26 days	5 months
Female	5	1 month	2 months
Other/Unknown	-	-	-

See note 23.

TABLE 3-23 Vermont Agency of Human Services Department of Mental Health

VERMONT PSYCHIATRIC CARE HOSPITAL DIAGNOSIS AND LENGTH OF STAY OF PATIENTS IN RESIDENCE AT END OF YEAR

Fiscal Year 2020

	Patients at end of Year	Median Length of Stay	Mean Length of Stay
<u>ICD 10</u>			
OVERALL	13	29 days	4 months
<u>Diagnosis</u>			
Physiological Conditions	-	-	-
Psychoactive Substance Use	8	26 days	6 months
Schizophrenia Other Non-Mood Psychotic Disorders	9	1 month	6 months
Mood [Affective] Disorders	4	1 month	1 month
Anxiety and Other Nonpsychotic Mental Disorders	5	8 days	2 months
Behavioral Syndromes			
Disorders of Adult Personality and Behavior	1	8 months	8 months
Intellectual Disabilities	-	-	-
Pervasive and Specific Developmental Disorders	-	-	-
Behavioral Emotional Disorders/Child Adolescence	-	-	-
Unspecified Mental Disorder	-	-	-
Deferred	-	-	-

As clients may have many diagnoses reported, diagnostic groups do not represent an unduplicated count of clients served.

See notes 7 and 23.

TABLE 3-24 Vermont Agency of Human Services Department of Mental Health

VERMONT PSYCHIATRIC CARE HOSPITAL LEGAL STATUS AND LENGTH OF STAY OF PATIENTS IN RESIDENCE AT END OF YEAR

Fiscal Year 2020

	Patients at end of Year	Median Length of Stay	Mean Length of Stay
OVERALL	13	29 days	4 months
Legal Status			
Voluntary	-	-	-
Emergency	10	26 days	1 month
Forensic	3	5 months	1 year, 1 month
Other	-	-	-

See notes 20 and 23.

TABLE 3-25 Vermont Agency of Human Services Department of Mental Health

VERMONT PSYCHIATRIC CARE HOSPITAL TYPE OF ADMISSION AND LENGTH OF STAY OF PATIENTS IN RESIDENCE AT END OF YEAR

Fiscal Year 2020

	Patients at end of Year	Median Length of Stay	Mean Length of Stay
OVERALL	13	29 days	4 months
Type of Admission			
First Admission	8	18 days	5 months
Readmission	5	1 month	3 months

See notes 21 and 23.

Part 4: Historical Overview

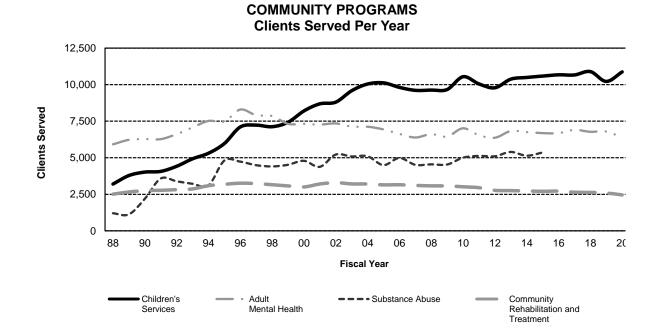


TABLE 4-1

Vermont Agency of Human Services

Department of Mental Health

NUMBER OF CLIENTS SERVED: FY1991 - FY2020

by Clients' Primary Program Assignment

Fiscal Year	Children's Services	Adult MH Outpatient	Community Rehabilitation	<u>Substance</u> <u>Abuse</u>	<u>Unassigned</u>	State Hospital
1991	4,066	6,271	2,773	3,580	484	407
1992	4,281	6,615	2,817	3,388	416	389
1993	4,703	7,071	2,867	3,219	428	311
1994	5,167	7,516	3,089	3,104	393	333
1995	5,971	7,480	3,183	4,807	437	323
1996	7,103	7,711	3,259	4,430	487	305
1997	7,230	7,907	3,232	4,490	577	294
1998	7,122	7,851	3,155	4,407	734	327
1999	7,424	7,317	3,073	4,518	1,314	246
2000	8,204	7,324	3,003	4,789	1,972	257
2001	8,670	7,189	3,259	4,357	2,136	244
2002	8,967	7,345	3,296	5,217	2,218	254
2003	9,749	7,130	3,210	5,087	2,360	234
2004	10,040	7,120	3,205	5,101	2,396	231
2005	10,122	6,936	3,145	4,495	2,898	218
2006	9,812	6,631	3,154	4,985	2,540	216
2007	9,609	6,384	3,109	4,515	1,887	231
2008	9,627	6,614	3,076	4,548	1,950	255
2009	9,665	6,448	3,073	4,536	2,270	246
2010	10,541	7,015	3,013	5,004	3,459	261
2011	10,048	6,541	2,952	5,125	4,321	254
2012	9,783	6,366	2,769	5,101	5,485	87
2013	10,374	6,826	2,752	5,395	5,668	26
2014	10,490	6,752	2,726	5,137	5,411	36
2015	10,585	6,685	2,704	5,363	5,205	67
2016	10,670	6,681	2,718	-	4,556	73
2017	10,661	6,905	2,640	-	4,267	88
2018	10,892	6,773	2,628	-	4,807	79
2019	10,218	6,794	2,587	-	4,833	87
2020	10,870	6,376	2,456	-	5,559	102

TABLE 4-2

Vermont Agency of Human Services

Department of Mental Health

CHILDREN'S SERVICES PROGRAMS

NUMBER OF CLIENTS SERVED: FY1991 - FY2020

by Designated Agency

Fiscal Year	<u>CSAC</u>	<u>NCSS</u>	<u>HC</u>	<u>LCMH</u>	<u>HCRS</u>	<u>NKHS</u>	<u>CMC</u>	<u>RMHS</u>	<u>UCS</u>	<u>WCMH</u>	<u>NFI</u>	<u>Total</u>
1991	739	297	470	131	773	455	275	323	252	299	52	4,066
1992	645	353	422	174	837	480	291	379	266	382	52	4,281
1993	680	381	465	207	975	484	256	478	248	473	56	4,703
1994	733	416	496	223	1,077	487	289	616	277	483	70	5,167
1995	805	517	653	166	1,162	681	346	672	297	566	106	5,971
1996	833	545	977	171	1,330	823	490	754	422	609	149	7,103
1997	684	520	1,033	203	1,435	867	525	694	476	570	223	7,230
1998	642	485	1,027	230	1,363	967	543	622	463	525	255	7,122
1999	746	547	1,220	169	1,303	1,005	521	696	514	564	139	7,424
2000	788	756	1,281	209	1,482	976	636	696	572	701	107	8,204
2001	810	788	1,577	188	1,216	964	944	711	565	715	192	8,670
2002	954	853	1,702	219	1,298	1,011	513	709	550	716	442	8,967
2003	859	924	1,621	546	1,573	1,045	583	847	556	767	428	9,749
2004	861	1,126	1,577	546	1,704	1,026	543	933	553	759	412	10,040
2005	870	1,164	1,989	421	1,617	1,054	466	951	456	716	418	10,122
2006	848	1,128	1,891	489	1,470	803	584	1,054	523	693	329	9,812
2007	909	1,161	2,029	430	1,285	806	575	961	563	769	121	9,609
2008	804	1,215	1,977	388	1,375	827	563	936	620	741	181	9,627
2009	691	1,243	1,951	359	1,455	947	542	915	573	764	225	9,665
2010	777	1,243	2,092	426	1,630	961	595	1,013	548	913	343	10,541
2011	805	1,131	1,813	361	1,645	877	611	1,025	464	930	386	10,048
2012	847	1,049	1,639	329	1,672	952	615	1,030	456	897	297	9,783
2013	1,164	1,247	1,573	318	1,695	1,001	592	962	500	956	366	10,374
2014	1,109	1,463	1,480	337	1,640	997	621	915	546	1,023	359	10,490
2015	1,025	1,582	1,662	338	1,484	976	671	918	524	1,033	372	10,585
2016	913	1,743	1,872	296	1,375	821	687	906	449	1,007	601	10,670
2017	930	1,720	1,943	346	1,270	740	614	976	436	1,121	565	10,661
2018	981	1,874	1,981	401	1,216	642	590	982	524	1,085	616	10,892
2019	939	1,475	1,921	402	1,362	503	616	979	489	1,067	465	10,218
2020	940	1,891	2,487	380	1,221	486	578	970	508	981	428	10,870

TABLE 4-3 Vermont Agency of Human Services Department of Mental Health

ADULT MENTAL HEALTH OUTPATIENT PROGRAMS NUMBER OF CLIENTS SERVED: FY1991 - FY2020

by Designated Agency

Fiscal Year	<u>CSAC</u>	<u>NCSS</u>	<u>HC</u>	<u>LCMH</u>	<u>HCRS</u>	<u>NKHS</u>	<u>CMC</u>	<u>RMHS</u>	<u>UCS</u>	<u>WCMH</u>	<u>PATH</u>	<u>Total</u>
1991	582	731	526	204	1,318	747	346	732	554	531	-	6,271
1992	586	804	517	231	1,434	777	405	746	596	519	-	6,615
1993	582	793	1,173	259	1,420	692	339	711	511	591	-	7,071
1994	677	874	1,286	263	1,493	704	270	835	486	628	-	7,516
1995	679	879	1,245	175	1,577	776	202	806	530	611	-	7,480
1996	588	807	1,293	216	1,581	785	269	799	635	738	-	7,711
1997	623	818	1,337	288	1,579	667	282	782	778	753	-	7,907
1998	628	710	1,408	326	1,504	622	276	818	804	755	-	7,851
1999	739	679	1,047	281	1,134	752	273	923	681	808	-	7,317
2000	741	940	792	332	1,108	815	270	812	791	723	-	7,324
2001	800	948	700	326	679	813	291	958	878	796	-	7,189
2002	809	953	686	283	718	971	369	888	896	772	-	7,345
2003	782	967	653	308	894	841	477	760	866	582	-	7,130
2004	632	1,019	690	208	962	927	508	694	883	597	-	7,120
2005	569	1,037	723	117	879	997	415	814	763	622	-	6,936
2006	564	1,075	658	123	681	706	560	775	851	638	-	6,631
2007	631	1,090	547	146	694	687	520	642	803	624	-	6,384
2008	587	1,122	471	214	653	824	541	632	857	713	-	6,614
2009	460	1,104	522	242	662	1,000	556	261	840	801	-	6,448
2010	664	1,028	590	227	710	1,032	605	286	860	1,013	-	7,015
2011	687	864	516	32	767	978	640	236	864	957	-	6,541
2012	755	646	489	55	749	1,025	642	247	809	949	-	6,366
2013	907	850	586	165	927	1,035	616	226	691	823	-	6,826
2014	728	805	478	157	938	1,191	612	186	647	1,010	-	6,752
2015	638	817	553	138	954	1,022	617	193	593	1,041	119	6,685
2016	539	759	471	174	995	1,015	575	207	649	1,169	128	6,681
2017	540	798	527	160	914	1,013	541	251	682	1,348	131	6,905
2018	616	834	599	165	862	839	540	299	589	1,284	146	6,773
2019	650	599	604	185	964	938	579	334	555	1,241	145	6,794
2020	570	769	311	156	824	870	563	313	717	1,138	145	6,376

TABLE 4-4

Vermont Agency of Human Services Department of Mental Health

COMMUNITY REHABILITATION AND TREATMENT PROGRAMS NUMBER OF CLIENTS SERVED: FY1991 - FY2020

by Designated Agency

Fiscal Year	<u>CSAC</u>	<u>NCSS</u>	<u>HC</u>	<u>LCMH</u>	<u>HCRS</u>	<u>NKHS</u>	<u>CMC</u>	<u>RMHS</u>	<u>UCS</u>	<u>WCMH</u>	<u>PATH</u>	<u>Total</u>
1991	110	164	499	139	362	414	81	294	135	575	-	2,773
1992	122	166	519	145	367	419	83	281	168	547	-	2,817
1993	123	164	550	146	341	446	79	268	215	535	-	2,867
1994	132	196	587	141	357	481	84	275	214	622	-	3,089
1995	136	226	617	139	339	492	109	294	232	599	-	3,183
1996	146	210	623	133	402	455	122	316	225	627	-	3,259
1997	149	217	629	129	376	455	120	319	197	641	-	3,232
1998	154	243	635	130	344	434	116	313	190	596	-	3,155
1999	172	233	647	138	395	397	124	317	187	463	-	3,073
2000	170	203	659	146	390	373	116	324	189	433	-	3,003
2001	165	228	669	159	434	417	172	335	202	478	-	3,259
2002	166	244	648	156	428	442	182	349	192	489	-	3,296
2003	166	241	653	147	411	424	178	324	187	479	-	3,210
2004	173	250	671	138	429	411	169	310	192	462	-	3,205
2005	175	225	672	145	412	403	169	308	184	452	-	3,145
2006	174	228	669	143	414	400	187	310	183	446	-	3,154
2007	184	240	660	142	385	376	188	302	189	443	-	3,109
2008	177	232	692	133	382	358	199	291	178	434	-	3,076
2009	187	233	685	138	384	357	192	284	184	429	-	3,073
2010	189	236	677	141	375	319	187	292	165	432	-	3,013
2011	188	230	687	143	387	288	173	282	158	416	-	2,952
2012	187	234	655	140	400	254	169	274	156	300	-	2,769
2013	182	223	657	122	406	228	152	267	156	359	-	2,752
2014	178	229	652	131	389	226	139	265	159	358	-	2,726
2015	170	225	650	125	382	218	125	266	156	337	50	2,704
2016	166	229	620	119	374	238	164	267	153	339	49	2,718
2017	165	227	610	120	382	232	108	268	142	339	47	2,640
2018	153	225	615	132	378	227	100	274	142	335	47	2,628
2019	155	218	575	132	381	220	88	279	142	347	50	2,587
2020	151	221	571	122	338	208	81	219	138	350	57	2,456

Part 5: Notes

OVERVIEW

1. The Scope of This Report

The Vermont Department of Mental Health (DMH) is responsible for a variety of publicly funded outpatient, inpatient, residential, and support services provided to children and adults who have an emotional disturbance, mental illness, and/or substance abuse disorder. DMH contracts with one designated agency (DA) in each geographic region of the state to be responsible for ensuring needed services are available through local planning, support coordination, and outcomes monitoring within their region. A specialized service agency (SSA) is a separate entity also contracted by DMH that provides community services to a specific population. This report describes clients served and services provided during FY2020 by the Vermont Psychiatric Care Hospital (VPCH), ten designated agencies, and two specialized service agencies for mental health services. Specialized Service Agencies that provide services under contract with the Division of Alcohol and Drug Abuse Program (ADAP) Department of Aging and Independent Living (DAIL) are not included in this report. On intake, most clients are assigned to one of these programs within the agency (program of service).

The Department of Mental Health is responsible for the Vermont Psychiatric Care Hospital (VPCH) and mental health programs at Vermont's designated agencies, including Children's Services Programs, Adult Mental Health Outpatient Programs, Community Rehabilitation and Treatment Programs, and Emergency Services Programs. Many community mental health designated agencies also provide substance abuse services under contract with the State's Division of Alcohol and Drug Abuse Programs (ADAP) in the Department of Health. Data on this latter type of service is no longer contained in this report.

Prior to the arrival of Tropical Storm Irene in August 2011, the Vermont State Hospital had been a state-operated psychiatric hospital located in Waterbury, Vermont. The Vermont State Hospital (VSH) had served Vermont Residents with serious mental illness since the 1890s. In the wake of Tropical Storm Irene, VSH ceased to exist as a center of treatment. During its last years, VSH served patients on both a short-term and a long-term basis. Short-term patients included adults who were experiencing an acute psychotic episode and criminal defendants referred to the hospital for psychiatric evaluation of sanity and/or competency to stand trial. Longer-term patients included those with a chronic mental illness who continued to be too actively psychotic to be integrated into the community and patients whose mental disorders and physical handicaps required a higher or more specialized level of care than is available in the community. Inpatient behavioral health care continues to be provided by five regional hospitals in Vermont and the Brattleboro Retreat; data on clients served by these facilities are not included in this report.

In January 2013, the Department of Mental Health opened Green Mountain Psychiatric Care Center (GMPCC), an interim eight bed psychiatric facility in Morrisville, Vermont, to serve as a center of treatment for short-term psychiatric stays. The State changed the name of this State Hospital to the Vermont Psychiatric Care Hospital (VPCH) in the latter part of FY2014. Construction was completed on a new state psychiatric hospital in Berlin, Vermont in July 2014. In June 2013, Middlesex Therapeutic Community Residence (MTCR) opened with seven beds to serve as a center of treatment for long-term patients who require a more specialized level of care than is available in the community.

Children's Services Programs provide services to children and families who are undergoing emotional or psychological distress or are having problems adjusting to changing life situations. These programs primarily provide outpatient services (clinical, service planning, community supports, crisis and respite services), although several agencies also provide residential services for children and adolescents who have a severe emotional disturbance.

Adult Mental Health Outpatient Programs serve individuals 18 years of age and over who do not have prolonged serious disabilities but who are experiencing emotional, behavioral, or adjustment problems severe enough to warrant professional attention. Services offered include clinical, service planning and community support services and some crisis services.

Community Rehabilitation and Treatment (CRT) Programs serve adults with severe and persistent mental illness. In addition to regular clinical services, CRT Programs provide day treatment services, service planning, community supports, supported employment and a variety of housing services to clients who have a major mental illness.

Emergency Services Programs serve individuals who are experiencing an acute mental health crisis. Emergency services include diagnostic and psychotherapeutic services such as evaluation of the client and the circumstances leading to the crisis, crisis counseling, screening for hospitalization, referral and follow-up. These services are provided on a 24-hour a day, 7-day-per-week basis with both telephone and face-to-face services available as needed.

The Division of Alcohol and Drug Abuse Programs (ADAP) is responsible for providing services to people with alcohol and/or drug abuse problems and their families in a community setting through community mental health centers and other providers.

In FY2020, starting in March, many aspects of the statewide mental health system of care were impacted by the Covid-19 virus pandemic. Impacts for care were statewide mandates for physical distancing and staffing issues impacted inpatient, residential, and crisis facilities; social distancing, stay at home and quarantine orders impacted services provided by Designated Agencies and Specialized Service Agencies; and fewer patients elected to seek care in community or inpatient/residential settings most likely due to concerns of virus spread.

2. Community Provider Agencies

Community-based services are provided to individuals throughout the state through contracts with nonprofit community provider agencies. The community provider agencies are designated by DMH at differing levels: designated agencies (DAs) and specialized service agencies (SSAs). The agencies and the areas they serve are described below.

Designated Agencies

DMH funds community mental health services provided by designated agencies (DAs). Each DA serves a specific region or catchment area. Mental health service catchment areas broadly align with counties with the exceptions noted below. Together these mental health areas cover the entire state. Populations for these catchment areas are based on National Census figures obtained from the Vermont Department of Health.

The Counseling Service of Addison County (CSAC) serves all of Addison County except the towns of Granville and Hancock.

Northwestern Counseling and Support Services (NCSS) serves Franklin County and Grand Isle County.

The HowardCenter (HC) serves Chittenden County.

Lamoille County Mental Health Services (LCMH) serves Lamoille County. For Children's Services, Lamoille also serves the towns of Craftsbury, Greensboro, Hardwick, and Stannard from the Northeast Kingdom, and Woodbury from Washington County.

Health Care and Rehabilitation Services of Southeastern Vermont (HCRS) serves all of Windham County and Windsor County except the towns of Bethel, Rochester, Royalton, Sharon and Stockbridge.

Northeast Kingdom Human Services (NKHS) serves Caledonia, Essex and Orleans Counties except the towns of Craftsbury, Greensboro, Hardwick, and Stannard for Children's Services.

The Clara Martin Center (CMC) serves recipients in Orange County (except the towns of Orange, Williamstown, and Washington, which are served by WCMH), the towns of Granville and Hancock in Addison County, and the towns of Bethel, Rochester, Royalton, Sharon and Stockbridge in Windsor County.

Rutland Mental Health Services (RMHS) serves Rutland County.

United Counseling Services (UCS) serves Bennington County.

Washington County Mental Health Services (WCMH) serves Washington County as well as the towns of Orange, Williamstown, and Washington from Orange County, with the exception of Woodbury for Children's Services.

Specialized Service Agencies

DMH contracts with two SSAs that provides community mental health services to a specific population.

The Northeastern Family Institute (NFI) in Williston provides intensive residential treatment for children and adolescents from all parts of Vermont who are experiencing a severe emotional disturbance.

Pathways serves a statewide population of consumers experiencing homelessness or early crisis, and veterans needing short-term supportive services

3. Clients Served

This report is based on a complete enumeration of clients served by Children's Services Programs, Adult Mental Health Outpatient Programs, Community Rehabilitation and Treatment Programs, Emergency Service Programs, and VPCH. Although clients may receive services from more than one of these community-based programs, each client has a primary program assignment within the agency providing the services. Clients involved in other programs such as Retired Senior Volunteers Programs (RSVP), Head Start Programs, and Countermeasures Regarding Alcohol Safety on the Highway (CRASH) Programs are included only if they were also served by one of the programs listed above. It should be noted that the clients and services reported for NFI include only those who receive DMH-funded services.

Tables that describe clients categorize them according to their primary program assignment rather than the program(s) by which they were served. Because of this, the numbers of clients served within each community service provider agency and VPCH represent an unduplicated count of individual clients. Clients served by more than one program at a provider agency are counted only once and categorized under their most recent submitted primary program assignment. Individuals who were served by more than one provider agency, however, are counted more than once, as are individuals served by a provider agency and VPCH. Table entries with the symbol "-" indicate either "no data reported" or "not applicable." Due to rounding, table entries with 0% indicate percentages that are less than 0.5%.

Clients who had not been assigned to a specific program as of the end of the fiscal year are reported as "unassigned" in the tables based on primary program assignment.

Tables that describe services provided by programs at community provider agencies categorize clients according to the program by which services were provided. Because of this, clients who received services from more than one program are counted more than once in tables which describe the services provided. Thus, the client totals in the tables that describe services do not equal the client totals in the tables that describe demographics.

It should be kept in mind that many DAs do not register or record mental health services to every individual who might be seen in the course of client treatment. Collaterals, such as parents, children, or spouses of registered clients, for instance, frequently receive services coincident to services to the primary client. Family therapy is especially likely to involve individuals who do not become registered clients so that the number of clients reported would be substantially fewer than the actual total number of individuals seen.

The rates of clients served per 1,000 population in Table 1-2 are presented as a comparable standardized measure of the proportion of the residents of specified geographical regions who are served by specified programs. This utilization rate is computed according to the formula:

$$R = \frac{1,000 C}{P}$$

where R is the rate of clients served per 1,000 population, C is the number of clients served, and P is the age-specific population of the geographic area in question. Children's Services utilization rates are based on the catchment area population of residents under 18 years of age. CRT, Adult Mental Health Outpatient, and VPCH service utilization rates are based on adult population counts. Total population counts are used to calculate utilization rates for unassigned clients. Note that in earlier versions of this report (prior to FY2001) all program utilization rates were based on total population figures. Counts for the catchment area populations were based on National Census figures (July 1, 2019) obtained from the Vermont Department of Health which are adjusted for each fiscal year and catchment area.

Vermont Population of Service Areas

Provider/Catchment Area		Youth < 18	Adult 18+	Total
Statewide		114,005	509,984	623,989
CSAC	Addison	5,957	30,181	36,138
NCSS	Franklin/Grand Isle	12,136	44,501	56,637
HC	Chittenden	28,538	135,236	163,774
LCMH	Lamoille	6,237	20,248	26,485
HCRS	Southeast	15,855	73,282	89,137
NKHS	Northeast	11,049	51,168	62,217
CMC	Orange	5,723	26,302	32,025
RMHS	Rutland	10,218	47,973	58,191
UCS	Bennington	6,608	28,862	35,470
WCMH	Washington	11,684	52,231	63,915

4. Age

The age of clients was calculated from their date of birth and is current as of December 31, 2019, the midpoint of the period covered by this report.

5. Income

Income is based on clients' or their families' report of gross annual household income. The income reported should include all sources of income including Supplemental Security Income (SSI) benefits, welfare payments, unemployment compensation, alimony and child support payments, in addition to income earned from employment or investment. All income from all members of a residential/economic unit should be included. If a client lives with unrelated others with whom he or she does not pool financial resources, income of the other resident(s) should not be counted toward the client's income.

6. Responsibility for Fee

Responsibility for fee is reported for five categories: Medicaid, Medicare, Other Insurance, State Agency Contract, and Uninsured. Providers can report up to three payers for each client. Therefore, the categories are not mutually exclusive and clients may be counted in more than one category. "Medicaid" includes all clients who are covered by Medicaid, including people on the Medicaid Waiver. "Medicare" includes all clients who are covered by Medicare. "Other Insurance" includes all clients with other third-party insurance excluding Medicaid and Medicare. This category includes private insurance, service contracts, Veterans Administration, Civilian Health and Medical Program of the Uniformed Services (CHAMPUS), and worker's compensation. "State Agency Contracts" includes clients whose services are partly funded by DMH, ADAP, DCF, DAIL, and Vocational Rehabilitation contracts. Finally, the "Uninsured/unknown" category is the residual category for clients who are not reported in any of the other categories noted above.

Medical insurance does not necessarily cover mental health services and, even when these services are covered, the reimbursement may be substantially less than the cost of the services. Because of this, insured clients should be considered partly self-paying clients as well.

Information on responsibility for fee presented here is current as of the end of the report period (June 30, 2020). Since insurance coverage is subject to change, the insurance coverage reported here may not have been in effect for the entire year of the report. The insurance coverage data currently available in the VPCH EHR is considered billing data and not patient coverage data. This data was used starting in the FY17 Statistical Report.

7. Diagnosis

On October 1, 2015, the National Center for Health Statistics (NCHS) implemented the International Statistical Classification of Diseases and Related Health Problems, 10th revision (ICD-10) to replace the earlier version of this classification referred to as ICD-9. New diagnostic categories included in this report are based on the American Psychiatric Association's *Diagnostic and Statistical Manual of Mental Disorders*, Fifth Edition (DSM-V). Specific diagnoses have been grouped into diagnostic categories according to the following specifications:

ICD-10 Diagnosis:

Mental disorders due to known physiological conditions F01-F09

Mental and behavioral disorders due to psychoactive substance use F10-F19

Schizophrenia, schizotypal, delusional, and other non-mood psychotic disorders F20-F29

Mood [affective] disorders F30-F39

Anxiety, dissociative, stress-related, somatoform and other nonpsychotic mental disorders F40-F48

Behavioral syndromes associated with physiological disturbances and physical factors F50-F59

Disorders of adult personality and behavior F60-F69

Intellectual Disabilities F70-F79

Pervasive and specific developmental disorders F80-F89

Behavioral and emotional disorders with onset usually occurring in childhood and adolescence F90-F98

Unspecified mental disorder F99

8. Problems

Part of the intake process for each client is a problem checklist. The problem areas are not mutually exclusive, as an individual may have more than one type of problem. Since this assessment is conducted only at intake, the problems may not be current for long-term clients. Problems apparent at intake may have been resolved and/or new problems may have arisen. Also, clients admitted prior to FY2002 were not assessed with reference to Mood, Criminal, Victim and Runaway. This information is not collected for clients treated at VPCH.

9. Length of Stay

Information on clients' length of stay is based on admission dates reported by community provider agencies and VPCH. These dates represent the most recent admission for the clients, not the date of their first admission. For this reason, these figures may substantially understate the total length of time clients had been in treatment.

Community provider agencies vary in their standard operating procedures with regard to discharging and readmitting clients. Some agencies routinely discharge clients after specified periods of inactivity. Other programs rarely discharge long-term clients with severe and persistent disorders.

TYPES OF SERVICE

10. Clinical Interventions

Individual, Family and Group Therapy

Individual, Family and Group Therapy refers to all psychotherapeutic and substance abuse services. Individual Therapy is a method of treatment that uses the interaction between a therapist and the individual to facilitate emotional or psychological change, to alleviate distress, and change substance use. Family Therapy is a method of treatment that uses the interaction between a therapist and the individual together with family members to facilitate emotional or psychological change and to alleviate distress. Group Therapy is a method of treatment that uses the interaction between a therapist and the individual together with family members to facilitate emotional or psychological change and to alleviate distress. Group Therapy is a method of treatment that uses the interaction between a therapist and the individual together with peers to facilitate emotional or psychological change and to alleviate distress.

Psychotherapeutic services described in this report refer to services received by clients. A group therapy session in which one clinician meets with five clients, for instance, is counted as five services. Individual therapy sessions involving couples or families may involve multiple services as well. Individual and family therapy sessions tend to last about one hour. Individual, family and group therapy services are reported for nonresidential programs only.

Medication and Medical Support and Consultation Services

Medication and Medical Support and Consultation Services include evaluating the need for, prescribing and monitoring medication, and providing medical observation, support and consultation for an individual's health care. These services include evaluation of the need for psychoactive medication, the prescription by a qualified clinician, therapist, psychiatrist or nurse practitioner of psychoactive drugs intended to mitigate or prevent symptoms of mental illness and the monitoring and assessment of patient reaction to prescribed drugs. Medication and Medical Support and Consultation Services are reported for nonresidential programs only.

Clinical Assessment

Clinical Assessment refers to psychiatric, psychological, psychosocial, substance abuse, and/or developmental assessment sessions and the preparation of individualized plans, including the administration and interpretation of psychometric tests and the preparation of reports. Clinical Assessment services are reported for outpatient programs only when they are recorded as a separate service.

11. Day Services

The Day Services reported in this book include community-based Day Services and Partial Hospitalization. Note that Children's Services do not provide day services.

Day Services are group recovery activities in a milieu that promotes wellness, empowerment, a sense of community, personal responsibility, self-esteem and hope. These activities are consumer-centered. This service provides socialization, daily skills development and crisis support, and promotes self-advocacy. The primary providers of Day Services are Community Rehabilitation and Treatment Programs and Substance Abuse Programs.

Partial Hospitalization is an intensive (4-16 hours/day), time-limited (maximum 21 days) service provided as an alternative to inpatient care to prevent or shorten psychiatric hospitalization and promote recovery. Partial Hospitalization services are provided to individuals who would otherwise meet inpatient criteria, and medical personnel (nurse, physician) are accessible to provide services during hours of operation. Treatment modalities include diagnosis and evaluation; service planning and coordination; community supports; individual, group and family therapy; medication services and psycho-educational skill development for managing symptoms.

12. Service Planning and Coordination

Service Planning and Coordination falls under the broad category of Case Management. Service Planning and Coordination assists individuals and their families in planning, developing, choosing, gaining access to, coordinating and monitoring the provision of needed services and supports for a specific individual. Services and supports that are planned and coordinated may be formal (provided by the human services system) or informal (available through the

strengths and resources of the family or community). Services and supports include discharge planning, advocacy, and monitoring the well-being of individuals (and their families) and supporting them to make their own decisions.

13. Community Supports

Community Supports fall under the broad category of Case Management. Community Supports include specific, individualized and goal-oriented supports, which assist individuals (and families) in developing the skills and social supports necessary to promote recovery. These supports may include assistance in daily living, supportive counseling, support to participate in community activities, collateral contacts, and building and sustaining healthy personal, family and community relationships. All of these activities may also be provided in a group setting. Community supports may further include family education, consultation and training services that provide family members, significant others, home providers and foster families with the knowledge, skills, and understanding necessary to promote positive change.

14. Employment Services

Employment Services assist transition-age youth and adults in setting and achieving career and work goals. These services have four components. Employment assessment involves evaluation of the individual's work skills, identification of the individual's preferences and interests, and the development of personal work goals. Employer and job development helps clients gain employment by developing and supporting employers. Activities for employer development include identification, creation or enhancement of job opportunities, education, consulting, and assisting co-workers and managers in supporting and interacting with individuals. Job training assists an individual to begin work, learn the job, and gain social inclusion at work. Ongoing support to maintain employment involves activities needed to sustain paid work by the individual. These supports and services may be given both on and off the job site, and may involve long-term and/or intermittent follow-up.

Table 1-14 reports provision of these services by program of service. A further breakdown by community provider for Community Rehabilitation and Treatment Programs, the primary provider of these services, is given in Table 2C-9.

15. Crisis Services

Crisis Services are time-limited, intensive supports provided for individuals and families who are currently experiencing, or may be expected to experience, a psychological, behavioral, or emotional crisis. Services may also be provided to the individual's or family's immediate support system. These services are available 24 hours a day, 7 days a week. Crisis Services consist of two component parts: (1) Emergency/Crisis Assessment, Support and Referral, and (2) Emergency Beds.

Emergency/Crisis Assessment, Support and Referral

Emergency/Crisis Assessment, Support and Referral is a nonresidential service which includes initial information gathering, triage, training and early intervention, supportive counseling, consultation, referral and crisis planning. In addition, supports include: outreach and stabilization, clinical diagnosis and evaluation, treatment and direct support, and integration/discharge planning back to the person's home or alternative setting. Assessment may also include screening for inpatient psychiatric admission.

Emergency/Crisis Beds

Emergency Beds offer emergency, short-term, 24-hour residential supports in a setting other than the person's home. Table 1-15b reports provision of these services by program of service. A further breakdown by community provider for Community Rehabilitation and Treatment Programs is given in Table 2C-10b.

16. Housing and Home Supports

Housing and Home Supports provide services, supports and supervision to individuals in and around their residences up to 24 hours a day.

Residential services (by the day) are provided in a variety of settings. Staffed Living services are residential living arrangements for one or two people, staffed full-time by providers. Group Treatment/Living services are group living arrangements for three or more people. Licensed Home Providers/Foster Families are individualized shared-living arrangements for children, offered within Home Providers/Foster Families homes that are licensed. Unlicensed Home Providers/Foster Families are individualized shared-living arrangements for children and adults, offered within Home Providers/Foster Families for children and adults, offered within Home Providers/Foster Families are contracted workers and are not considered staff in their role as contracted provider. All of the above services consist of residential days. Residential services in these settings frequently include planning and coordination together with other therapeutic, educational and supportive services as part of the overall residential service package.

Supervised/Assisted Living services (by the hour) are regularly scheduled or intermittent supports provided to an individual who lives in his or her home or that of a family member. These services are not provided by Children's Services Programs.

Residential facilities in the community for community mental health clients but not funded by the Department of Mental Health are not included in this report. These facilities include community care homes, nursing homes, boarding houses, and a number of other residential settings. Residential substance abuse treatment provided by designated agencies is also excluded from this report.

Institutional services are days in residence at VPCH. The day on which patients were admitted to this institution is included, while the day patients were discharged is excluded for purposes of determining length of stay. Residential services provided at the Brattleboro Retreat are not included in this report.

17. Respite Services

Respite services assist family members to help support specific individuals with disabilities. Respite services (by the hour or by the day/overnight) are provided on a short-term basis because of the absence, or need for relief, of those persons normally providing care to individuals who cannot be left unsupervised. Respite services are provided by Children's Services. Respite service data may be incomplete as arrangements and reporting vary from agency to agency.

18. Condition on Termination

Clinical staff are asked to rate as "improved," "unchanged," or "worse" the condition of each client whose case is closed. These ratings represent the professional opinion of the clinicians. Condition on termination is not reported by VPCH.

Discharge rates reported for designated agency clients may underestimate the actual rates. This occurs because it was not possible to identify clients who were discharged during a quarter in which they received services and their condition on termination had not yet been rated.

Clients who died while they were on the rolls of the community program or institutions are counted as discharged clients and are included in the discharge rate.

VERMONT PSYCHIATRIC CARE HOSPITAL

19. Admissions and Discharges

Admissions to and discharges from the Vermont Psychiatric Care Hospital (VPCH) include both first admissions and readmissions. Individuals with more than one admission or discharge during the year have been counted more than once in these totals.

For purposes of calculating total patient days and overall daily census, the day of admission and each day each patient remains in the hospital is counted as a full day in residence, while the day each patient is discharged is not counted as a day in residence.

20. Legal Status

Patients are admitted to the Vermont Psychiatric Care Hospital (VPCH) in one of several legal statuses. These have been grouped into four categories for purposes of this report: voluntary, emergency, forensic, and other. Emergency, forensic, and other admissions are all involuntary admissions to VPCH.

Voluntary admissions include conditional voluntary admissions and regular voluntary admissions. In order to qualify as a conditional voluntary admission, the patient must have enough insight and capacity to make a responsible application and that they consent to admission voluntarily, without any coercion or duress. Voluntary admission status may be terminated by the patient or facility director at any time. VPCH is an involuntary treatment facility; however, the category for voluntary admission is preserved for any exceptions.

Emergency admissions include admissions for emergency examination and admissions under a warrant for emergency examination. Admissions for emergency examination occur upon written application by an interested party accompanied by a certificate signed by a licensed physician who is not the applicant. The application sets forth the facts and circumstances which constitute the need for an emergency examination and which show that the person is in need of treatment. After being examined by a psychiatrist and found to be in need of hospitalization, the application for involuntary treatment is filed with the Vermont Superior Court Family Division. A hearing date is then set. Patients are sometimes discharged or prior to the hearing date.

Admissions under a warrant for emergency examination occur in emergency circumstances in which a certification by a physician is not available without serious and unreasonable delay and when personal observation of the conduct of a person constitutes reasonable grounds to believe that the person is in need of treatment and that he or she presents an immediate risk of serious injury to self or others. A law enforcement officer or mental health professional may make an application, not accompanied by a physician's certificate, to any superior court judge for a warrant for an emergency examination. If the judge is satisfied that a physician's certificate is not available without serious and unreasonable delay and that probable cause exists to believe that the person is in need of an emergency examination, the judge may order the person to submit to an immediate examination. Upon admission, the person shall be assessed and certified as a person in need of treatment. If not certified, the person must be discharged immediately.

Forensic admissions include admissions of persons who have been ordered by the Vermont Superior Court Criminal Division to undergo an inpatient competency and/or sanity evaluation in connection with a criminal charge. Before a person who has been ordered to undergo such an evaluation can actually be admitted, a psychiatrist must assess the person and determine that he or she is a person in need of treatment. An outside forensic psychiatrist examines and evaluates the person to determine if he or she is competent to stand trial for the alleged offense or was insane at the time of the alleged offense was committed. These orders vary in length, and often range from 15 to 60 days. Once the evaluation has been completed and a report is received by the court, a hearing date is set to consider the issue of competency and/or sanity. If the person is found not competent and/or insane, the court will schedule a separate hearing to consider whether inpatient treatment is necessary. If the court concludes that the person is in need of inpatient treatment, a 90-day hospitalization order shall be issued.

Depending on the circumstances, some patients hospitalized through the criminal court have to be returned to court before being released to the community. Written notice of discharge may also be required. Initial court orders of hospitalization, whether through the family or criminal court, are for 90-days. If the patient is not clinically ready for discharge prior to the expiration of that period, the Commissioner may file an application for continued treatment (ACT) seeking continued hospitalization for up to one year.

A less common type of admission occurs when a person's order of non-hospitalization (ONH) is revoked by the Vermont Superior Court Family Division. A revocation of an order of non-hospitalization occurs when a judge revokes an order because the person failed to comply with the conditions of the order. Once an ONH has been revoked, the person may be hospitalized for a period up to the expiration date of the ONH.

Another type of admission may occur when a patient who has already been involuntarily hospitalized and is receiving treatment in another facility (in or out-of-state) is transferred to the hospital pursuant to the interstate or intrastate compacts.

21. Type of Admission

Patients reported as first admissions to the Vermont Psychiatric Care Hospital (VPCH) have had no previous admissions to that institution. Patients reported as readmissions have previously been admitted to the hospital, although those admissions may not have occurred during the report period. The reader should keep in mind that the length of stay of first admissions includes all of the time these patients have spent at VPCH while the length of stay of readmissions includes only the current admission, which may be only a fraction of their total time in the hospital.

22. Discharge Rate

The discharge rate for clients admitted to the Vermont Psychiatric Care Hospital (VPCH) during FY2020 (Tables 3-14 through 3-19) is based on the number of days between each patient's admission to the hospital and his or her discharge. Patients discharged six or fewer days after their admission are reported as discharged within 1 week, patients discharged 13 or fewer days after their admission are counted as discharged within 2 weeks, etc. It should be kept in mind that these discharge rates are cumulative, not mutually exclusive. Patients counted as being discharged within one week of their admission are also counted as being discharged within two weeks of their admission, etc.

23. Length of Stay

Two measures of the length of stay of patients in residence at the Vermont Psychiatric Care Hospital (VPCH) at the end of the fiscal year are presented in Tables 3-20 through 3-25. The arithmetic mean is derived by adding the length of time between each patient's most recent admission and the last day of the fiscal year (June 30, 2020) and dividing the grand total by the number of patients in residence at the end of the year. The median length of stay is the time between the most recent admission and the end of the year for the patient who had been at the hospital as long as half of the patients in residence. The median is the fiftieth percentile.

At any given time, many patients will have been in the hospital relatively short periods of time while a few patients will have been in the hospital for very long periods of time. Because of this, the distribution of lengths of stay is skewed to the right. In this situation the mean is always greater than the median. The arithmetic mean presents a more accurate picture of the total utilization of VPCH by all patients in the various categories reported, while the median presents a more accurate picture of the length of stay of individuals in the categories.